

AUTEL

MAXICHARGER ELECTRIC VEHICLE CHARGING SOLUTIONS



ENQUIRE TODAY ABOUT THE FULL RANGE OF AUTEL MAXICHARGER ELECTRIC VEHICLE CHARGING SOLUTIONS CONTACT NAPA AUTO PARTS EQUIPMENT ON 0800 800 073



NEW RANGE OF GARAGE EQUIPMENT AVAILABLE NOW









JANUARY/MARCH 2024

ALL PRICES EXCLUDE GST. PRICES VALID 01/01/24 UNTIL 31/03/24. Copyright © 2024 GPC Asia Pacific



AIR CONDITIONING SERVICE

Includes Wi-Fi dongle, cover

and calibration check weight

95%

RECOVERY

RATE

Fully Automatic A/C Service Station with Printer (Entry Level)

- Fully automatic and individual service functions selectable
- Spark proofed electrical system (AC1234-3IP Only)
- Recovery Performance up to 95%
- Vacuum Performance measured on A/C system < 500 micron
- Automatic Oil Injection (PAG or POE)
- · Environmentally friendly
- Refrigerant Charge: \pm 15 gram accuracy
- · Wi-Fi connectivity / mobile app available in android and iOS
- System flushing (optional kit) Integrated printer
- AU database
- 2 Year Warranty
- · Made in Europe
- AC1X34-3IP R134a



OR \$36 PW⁺ SEE PAGE 30

FOR FINANCE DETAILS.

ROBINAIR

Fully Automatic A/C Service Station with Printer (Mid-Tier)

- · Fully automatic and individual service functions selectable
- Spark proofed electrical system (AC1234-5IP Only)
- 99% recovery rate Deep Recovery function ensures fast and complete evacuation of the AC system
- Dual-stage 170L/min vacuum pump, Fast and complete evacuation of the largest automotive AC system
- PAG/POE oil injection Innovative oil bottle system suitable for vehicles with conventional engines and hybrid/electric vehicles
- · Calculated electronic air purge prevents accidental refrigerant emission
- Refrigerant Charge: ± 15 gram accuracy
- · Wi-Fi connectivity/mobile app available in android and iOS
- System flushing (optional kit) · Integrated printer
- AU database
- 2 Year Warranty
- Made in Europe

AC1X34-5IP - R134a

9,800 OR \$54 PW[†]SEE PAGE 30

FOR FINANCE DETAILS.



Fully Automatic A/C Service Station with Printer (Premium)

- Fully automatic and individual service functions selectable
- Spark proofed electrical system (AC1234-7IP Only)
- 99% recovery rate Deep Recovery function ensures fast and complete evacuation of the AC system
- Swivelling control console and 7" colour display ensures optimal human interface experience
- · Smartphone app enables remote communication of ACS unit at your fingertips Android and iOS
- Integrated pressure leak detection system for inert gas (NOx, nitrogen, formiergas) . Innovative oil bottle system and internal flushing of the unit make it suitable for vehicles with conventional
- engines and hybrid vehicles (PAG/POE) and avoids the danger of cross contamination of lubricants
- Vehicle flushing function (optional adaptor kit required)
- Integrated printer
- AU database
- 2 Year Warranty
- · Made in Europe
- AC1X34-7IP R134a



FOBINAIR.

Full Automatic A/C Service Station for R134a

- R134a (passenger & light commercial vehicles)
- Suitable for low to medium volume applications
- Fully automatic operation
- Oil injection (weight)
- Compact size with hose storage New/old oil bottles
- Includes Wi-Fi dongle, cover and calibration check weight 99% RECOVERY RATE

Also Available AC1234-3IP R1234YF \$6,450 OR \$36 PW⁺ SEE PAGE 30



Also Available AC1234-5IP R1234YF \$9,800 OR \$54 PW⁺SEE PAGE 30



Also Available AC1234-7IP R1234YF \$10,999 OR \$61 PW⁺ SEE PAGE 30









- 100L/min vacuum pump
- 12kg tank capacity
- 2m hose length
- · Automatic and manual air purge
- · Low/high pressure gauges
- · Vehicle specifications database

PROSET134

^{\$}6,95 OR \$40 PW⁺SEE PAGE 30 FOR FINANCE DETAILS.

CDS[®]

 Adjustable vacuum settings Easy to read gauges

LCD display and button controls

Multiple languages

Hybrid compatible

- Single phase 240V
- 1 Year Warranty
- Made in Europe





AIR CONDITIONING SERVICE



EXCLUSIVE!

Full Automatic A/C Service Station for R134A and Hybrid with Hose Flushing

Mastercool USA introduces its new ARCTIC COMMANDER line of RRR machines. Equipped with the latest technology, all models come standard with an 8" color touch screen command center. The graphic interface will enable navigation through all of the functions and features with the greatest of ease. There is no longer a need to read any external instructions or paper manuals, simply sit back and watch as the information is played on the color command center. The Arctic Commander series of machines incorporate a powerful windows based tablet, making database and software upgrades a breeze. Wi-Fi capability allows for real time, interactive communication. The pre-installed team viewer program lets our technicians access any machine throughout the world to aid with any troubleshooting issues.

Features:

- · Remote updates will keep the machine up to date with the latest software
- Automatic and manual procedures
- Refrigerant database
- Automatic vacuum leak test: programmable
- · Automatic oil discharge
- Automatic and manual air purge • e-Printing function via Wi-Fi for easy cataloging of jobs
- · Made in the USA

EQX3000



OR \$55 PW⁺ SEE PAGE 30 FOR FINANCE DETAILS.





Full Automatic A/C Service Station for R1234yf

Mastercool USA introduces its new ARCTIC COMMANDER line of RRR machines. Equipped with the latest technology, all models come standard with an 8" colour touchscreen command centre. The graphic interface will enable navigation through all of the functions and features with the greatest of ease. Incorporating a powerful windows based tablet, making database and software upgrades a breeze. Wi-Fi capability allows for real time, interactive communication. The pre-installed team viewer program lets our technicians access any machine throughout the world to aid with any troubleshooting issues.

Features:

EXCLUSIVE!

- · Remote updates will keep the machine up to date with the latest software
- · Automatic and manual procedures
- · Refrigerant database
- Automatic vacuum leak test: programmable
- Multiple langauges · Automatic oil discharge
- Automatic and manual air purge
- · e-Printing function via Wi-Fi for easy cataloging of jobs
- Made in the USA

E0X4000EX

10,500

OR \$61 PW⁺ SEE PAGE 30 FOR FINANCE DETAILS.



Also Available

Fully Automatic A/C \$14,250 OR EQX4000 Service Station for 1234YF \$80 PW⁺ with Refrigerant Identifier SEE PAGE 30



EXCLUSIVE

Mastercool.

💽 Mastercool 🕻

Compact Digital Manifold Set

Features:

• R134a, can be converted to R1234yf with optional accessory

- Compact 2-way aluminum manifold
- · Large blue back-lit LCD gauges with rubber protection
- Large sight glass
- · Easy grip knobs
- · Front mounted chrome fittings

Specifications:

Low Pressure Range High Pressure Range Resolution Accuracy Over Range Alarm Battery Life Sampling Rate T0X84472

-14.5-500psi (-0.1-3.4MPa) -14.5-800psi (-0.1-5.5MPa) 0.5psi +/-0.5 FS Display -OL-6 Months (Approx.) 1 Second

Optional Accessories

TOX63736-K R134A to R1234YF Conversion Kit \$145 TOX83736-K R134A to R1234YF Conversion Kit \$205







ALL PRICING EXCLUDES GST, DELIVERY AND INSTALLATION

AIR CONDITIONING SERVICE







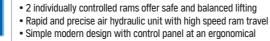






Wheel Rotation 20 Tonne Features: · Two robust handles for easy maneuverability

· A handle facilitates easy turning of the wheel on the trolley



• Simple modern design with control panel at an ergonomical

10 3)

Telescopic Cylinder 15/15 Ton Features: • Flexible pit jack for use in pit or under a lift

· Traversing cylinder ensures a wide reach under the

The wheel can be secured with a ratchet strap for maximum safety

Specifications:

Wheel Size Wheel Width Ø 1,000-2,400mm (Minimum-Maximum) 1.200mm (Maximum)

WT1500NT





working height

- Transversely sliding rams
- Can be made to fit all pits due to its adjustable frame
- · Frame height is adjusted and set to the customers individual specifications
- · Comprehensive option range: cross beam, support bridge etc.
- Supplied with 2x 100mm extensions

GD2002L

WARRANTY

OR \$43 PW⁺ SEE PAGE 30 FOR FINANCE DETAILS.



vehicle and enables movement freely back and forth

- Ideal for remounting of gearboxes
- Spring loaded wheel supports prevent unintended movements when lifting more than 800kg

Specifications:

AC/

Lifting Range 920-2,205mm **GGD150U**







8.5 Tonne Mobile Truck Column Lifts

- Features: Reliable hydraulic technology
- · Adjustable pick-up forks
- · Adjustable lowering speed
- Simple re-charging
- Fast lifting and lowering
- · Easy to move
- · Safe working space • Unique synchronisation
- · Fast, efficient, and reliable

For operating the mobile column lifts, Stertil-Koni offers for both Wireless and Cabled models the ebright Smart Control System: · Wireless, ebright Smart Control System (FWA) • Cabled, ebright Smart Control System (FSA)

Specifications:

ST1085EB
Column Lift Height
Weight
Motor Rating
Lifting Time
Lifting Height
Lift System
Lifting Capacity

8.5 Tonne Hydraulic lifting system with microprocessor controlled synchronisation 1,850mm (Maximum), automatic stop at the highest position Approx. 94 Seconds 3.0kW per column 615kg per column 2,465mm (97.04")

2,400 PER COLUMN

OR \$68 PW⁺ SEE PAGE 30 FOR FINANCE DETAILS

Optional Accessories

8,500kg Axle Stand \$1,275 39226625 STERTILCABLE IEC Cable 2 into 1 \$115



Stertil KONI

SKYLIFT - Superior Platform Vehicle Lifts with Unique Freedom Of Movement Safe, Ergonomic and Easy to Operate

The design of the SKYLIFT offers workshop staff maximum working space and accessibility. With 4 independent Y-shaped member construction supports, the floor is almost completely free during lifting. There are no cross beams, scissors or columns obstructing access to the elevated vehicle so the mechanic can work ergonomically and very safely, standing upright under the vehicle. Toolboxes and other workshop equipment can easily be maneuvered under the platforms as there are no obstacles or hurdles on the workshop floor.

Safety Features:

- · Precision independent mechanical locking and an overload protection system. Locking starts at only 90mm from floor level Above ALI standards testing 20,000 lifting cycles at maximum load
- The unique "Y-shaped" patented construction supports makes the SKYLIFT extremely robust and stable
- · Automatic overload protection system safeguards against overloading or uncontrolled descent
- · Safety measuring system constantly monitors and adjusts the position of all individual supports during operation
- · Low voltage control system
- · Reliable and strong Stertil-Koni hydraulics system Anti-slip plates to prevent vehicle movement

Intuitive ebright Control System:

The SKYLIFT has a 7" full colour touchscreen and provides intuitive user-friendly visual information. The ebright allows two lifts in tandem configuration to be operated at the same time. The control console houses the power and operations unit and has easy access for maintenance and inspection. It is fitted with a self-diagnostic system in the event of a power failure, allowing for manual operation.

Maximum Versatility:

- Lifting capacity from 20,000-*70,000kg
- Various platform lengths from 7-*30 meters
- · Flexible platform width configurations which can be determined during installation
- Construction with an even distribution of horizontal forces and reduction in floor load, reducing wear to workshop floor
- No floor base frame required In tandem configuration
- 41405000 25 Tonne 10m SKYLIFT



Wireless Mobile Column Lifts 7.5 Tonne

Features:

EXCLUSIVE!

- · Electro/hydraulic drive per column
- · Double automatic load securing with hydraulic check valve and mechanical locks
- A switch on the master column for single or four column operations
- · Waterproof for outdoor use
- Automatic synchronizing control
- Wheels for easy maneuverability around the workshop · ALI tested & Certified (the toughest Independent USA testing lab for hoists)
- CE Certificate & TUV •12 Month Warranty

Specifications:

Lifting Capacity Pairing Capability Lifting Time Lifting Stroke Weight Per Column

Pick Up Forks

FC75W

7,500kg per column Up to 16 columns Wireless Approx. 120 Seconds (full height) 1,700mm 650ka 500-1,120mm

\$8,606 PER COLUMN

OR \$47 PW⁺SEE PAGE 30 FOR FINANCE DETAILS.

Optional Accessory ASA 7.5 Tonne Axle Stand \$749



12 Tonne 4 Post Truck Lift 10 Metre Features

- The operational unit containing the control box and hydraulic pump can be positioned
- on each post for easy operation, maintenance and inspection

EXCLUSIVE

- Durability and reliability
- Stertil-Koni are technological leaders in hydraulic heavy duty vehicle lifting systems. This is incorporated in the ST4120 The fewer moving parts the better as this reduces the risk of defects and expensive repairs, being required
- · Electronic synchronization system that continuously monitors the position of all cylinders creating safe, smooth and level lifting and lowering
- · Robust and reliable Stertil-Koni hydraulics with pressure relief and hose burst valves
- · Independent gravity operated locking mechanism to prevent unexpected lowering
- Tandem configuration for longer vehicles
- ST4120 can be extended in a tandem configuration with two lifts in line which can be operated individually or together. Perfect for long buses or other longer combinations
- ANSI/ALI-ALCTV certified (USA)
- CSA certified (Canada)
- - CE certified (Europe)
 - Low voltage control cabinet
 - · Automatic overload protection
 - · Independent mechanical locking system
 - · Microprocessor-controlled tracking system
 - Automatic stop when highest position is reached
 - Dead-man's operation
 - Automatic Overload Protection
 - Independent Mechanical Locking System
 - Automatic top when highest position is reached
 - Dead-man's operation Splash-proof electrical system (IP65)
 - **Specifications:** Lifting Capacity

12 Tonne 10m (32.8") Platform Length Hvdraulic 74.1/2" (1,890mm) Approx. 90 Seconds 1x7.5 HP (5.5kW)











ASK US ABOUT DELIVERY & MECHANICAL INSTALLATION



HEAVY DUTY LIFTING



EXCLUSIVE!

INCLUDES

2 YEAR





\$14,525 OR \$80 PW⁺ SEE PAGE 30

\$15,230 OR \$84 PW⁺ SEE PAGE 30

Shown with optional RJ151BK Jacking Beams

6.8 Tonne Air/Hyd Jacking Beam

Bolt On Wheel Alignment Deck Kit

Optional Accessories

RJ153BK

FC7125

EDRWARD

4 Post 8.1 Tonne Heavy Duty Hoist

OR \$57 PW[†] SEE PAGE 30 FOR FINANCE DETAILS.

Features:

- 8.1 Tonne lifting capacity
- Extra Long
- Single piece columns
- Multi-position lock components
- Non-skid surface on runways
- Automatic ramp chocks with floor protection
- Hydraulic cylinder and lift mechanism under runway
- · Durable powder coated finish • Design registered for Australia and New Zealand

Specifications:

Overall Length Overall Width Column Inside Width Height of Columns Maximum Lifting Height Maximum Wheelbase Width of Runways Width Between Runways Rise Time at Rated Capacity

3,098mm 1,975mm 1,727mm 5,842mm 559mm 1,092/1,168mm Approx. 105 Seconds

3 Phase 415V CR18EL

3 Phase unit includes Thermal Overload/Isolation switch as standard

10 OR \$126 PW⁺SEE PAGE 30 FOR FINANCE DETAILS.





Optional Accessories

RJ9100Y-BK	4 Tonne Jacking Beam Rolling	\$4,825 OR \$27 PW ⁺ SEE PAGE 30
S100138B	Bolt on Wheel Alignment Deck Kit	\$6,280 OR \$35 PW ⁺ SEE PAGE 30





VEHICLE LIFTING

Commercial Grade 4,000kg Hoist

Features:

- · Quality commercial grade hoist designed to our own requirements
- 3,750mm overall height
- · Padded height protection limit switch
- Safety locks with single point release on control post Double telescopic lifting pads
- 100mm 4x4 adapters included as standard
- Automatic arm locks
- · Single and three phase available
- · Single phase for the widest range of applications **CEN-4000B**





CENTURY»

Commercial Flat Platform 4,000kg Lift

Features:

- 1x 2,000kg rolling jack as standard
- · Electric locks, jacking beams are air operated with internal air lines (connection on control post)
- High resistance galvanized and pre-stretched lifting cable
- · Extended hanging ramps for low vehicles
- · Automatic spring loaded eccentric brake system in the event of cable breakage and ensures complete stability during parking
- · Self lubricated large diameter pulleys and maintenance-free bushes
- · Air lines pre-run through hoist for jacking beams with regulator mounted on control post

1,770mm (Body)

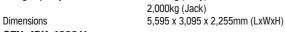
455mm (Jack) 4,000kg (Body)

• Optional 2nd 2,000kg rolling jack

Specifications:

Maximum Lifting Height

Lifting Capacity



CEN-4PK-4000/1

OR \$62 PW[†] SEE PAGE 30

FOR FINANCE DETAILS.

CENTURY »

Professional Series 4,500kg Hoist

- Features: • High Top as standard
- · Heavy duty hoist, designed for high demand environments such as dealerships and busy workshops
- Padded height protection limit switch
- · Automatic safety locks, with lock button on control box ensuring operators always sit the hoists on the locks
- · 220V power point on control box for running tools
- · Double telescopic lifting pads.
- 100mm 4x4 adapters included as standard
- · Extra wide opening arms for vehicle manoeuvring
- · Automatic arm locks
- Single and three phase available

Specifications: Overall Height Lifting Capacity Lifting Time

4,000mm 4,500kg Approx. 35 Seconds (415V)



Professional Wheel Alignment 5,000kg Hoist

- Features:
- 1x 3,000kg rolling jack as standard
- · Electro-hydraulic jacking beams with remote
- · Extended ramps, rear slip plates and front turntable recesses
- · No air supply needed to hoist
- Korean design and power pack
- · High resistance galvanized and pre-stretched lifting cable. Adjustable parking locks for perfect alignments
- Extended hanging ramps for low vehicles · Automatic spring loaded eccentric brake system in the event of cable breakage and ensures complete
- stability during parking
- · Self lubricated large diameter pulleys and maintenance-free bushes with grease points

1,750mm (Body)

455mm (Jack)

- Electric remote control to operate jacking beams and hoist. (Runs along cable between posts)
- Optional 2nd 3,000kg rolling jack

Specifications: Maximum Lifting Height

Lifting Capacity

Dimensions

CEN-4PKA-5000/1

5,000kg (Body) 3,000kg (Jack) 5,944 x 3,095 x 2,185mm (LxWxH)

OR \$80 PW⁺ SEE PAGE 30 FOR FINANCE DETAILS.



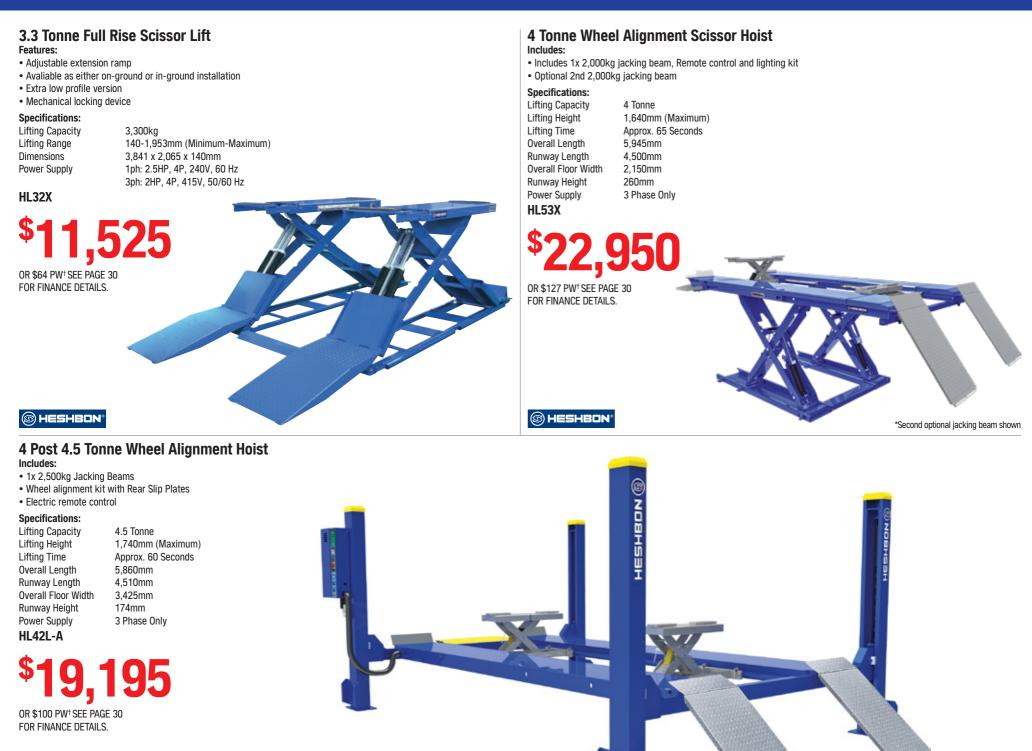






VEHICLE LIFTING









ALL PRICING EXCLUDES GST, DELIVERY AND INSTALLATION







VEHICLE LIFTING

Specifications:

Overall Height

Overall Width

Front Reach

Rear Reach

3 Phase 415V

Drive Through Clearance

Overhead Switch Height

Column Inside Width

Minimum Pad Height

Maximum Lifting Height

Required Ceiling Height

Rise Time at Rated Capacity

2 Post 4.5 Tonne Hoist

Features:

4.5 Tonne lifting capacity

- · Symmetrical single piece columns
- Spot-Rite[™] 3-stage front arm design
- Symmetric or asymmetric lifting
- · Top mounted direct-pull dual hydraulic cylinders
- Cylinder rod concealed inside the carriage
- Standard or wide installation
- · Foam padded safety overhead cut-out bar 90mm lift pad adaptor
- Single point lock release
- Durable powder coated finish · 4x Rubber door bumper kit and round screw-up lift pads
- Design registered for Australia and New Zealand
- 110 Blue
- 3 Phase unit includes Thermal Overload/Isolation switch as standard



OR \$40 PW[†] SEE PAGE 30 FOR FINANCE DETAILS.

FORWARDLIFT

2 Post 5.4 Tonne Hoist

Features:

- 5.4 Tonne lifting capacity
- Full stroke hydraulic cylinders in each column
- · Cylinder rod concealed inside carriage
- 3 Stage arm design
- Overhead cable equalization
- Standard or wide installation
- · Spring operated arm restraints, disengage at floor level
- Foam padded safety overhead cut-out bar
- · Single point lock release
- · Durable powder coated finish
- Rubber door bumper kit
- Design registered for Australia and New Zealand
- 112 Blue
- 3 Phase unit includes Thermal Overload/Isolation switch as standard

0,45

OR \$58 PW[†] SEE PAGE 30 FOR FINANCE DETAILS

Optional Height Adjustment Kits

VT12-D9	143"/3,632mm Height Kit	\$650
VT12-D8	154"/3,911mm Height Kit	\$699
VT12-D7	178"/4,521mm Height Kit	\$769

FORWARDLIFT

2 Post 4 Tonne Hoist

- Features:
- 4 Tonne lifting capacity
- · Commercial grade
- · Self-setting lock release
- Single point lock release
- · Padded shut-off bar Asymmetric arm design
- Symmetric post design · Durable powder coated finish
- · Design registered for Australia and New Zealand
- DL9

3 Phase unit includes Thermal Overload/Isolation switch as standard

I.Z OR \$23 PW⁺SEE PAGE 30 FOR FINANCE DETAILS.

- Specifications: **Overall Height Overall Width** Clearance Column Inside Width **Overhead Switch Height** Front Reach
- Rear Reach Minimum Pad Height

Required Ceiling Height Rise Time at Rated Capacity 3 Phase 415V

Specifications:

Overall Height

Overall Width

3 Phase 415V

Column Inside Width

Minimum Pad Height

Maximum Lift Height

Required Ceiling Height

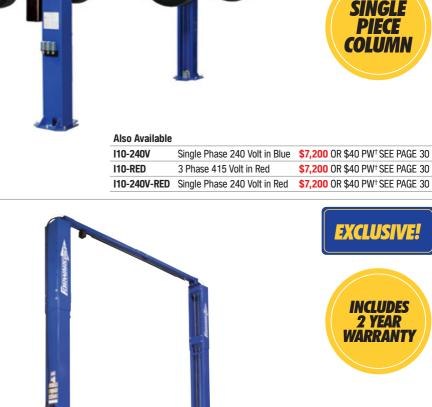
Rise Time at Rated Capacity

Clearance

Maximum Lifting Height

4,216mm 3,556mm or 3,708mm 2,610mm or 2,762mm 2,918mm or 3,070mm 4,067mm 705/1,460mm 705/1,460mm

1,924mm without Extension



EXCLUSIVE

INCLUDES

2 YEAR

WARRANTY



121mm 2,051mm with Extension 4,400mm Approx. 60 Seconds

3.607mm

3.327mm

2,292mm 2,769mm

3,658mm

51 Seconds

1.946mm with Extension

1.819mm without Extension

93mm

3.632mm

1.130mm

95mm

3,658mm

584/1,127mm

978/1,473mm

3,327mm or 3,480mm

2,515mm or 2,667mm

2,756mm or 2,908mm

1,934mm with Extension 1,807mm without Extension

Approx. 45 Seconds





DL9-240V 240 Volt \$4,200 OR \$23 PW⁺ SEE PAGE 30







6.3 Tonne Wheel Alignment Scissor Hoist



EXCLUSIVE

INCLUDES

2 YEAR

WARRANTY

EXCLUSIVE! Features: Features: Open front and rear Open front & rear · Long rear slip plates · Heavy duty design Automatic rear wheel chocks engage when the lift is raised · Oversized air actuated rear slip plates · Mechanical locks automatically engage and pneumatically release • 2x 3.1 Tonne jacking beam • Front turn tables (pair) • High vertical rise of 1,882mm · Simplified control unit 625mm wide runways create a greater drive on area **INCLUDES** Master/slave hydraulic system · Robust hydraulic system 2 YEAR · All pivot points are made with self-lubricating bushings for long life • 14 locking positions WARRANTY · Base plate levelling system for easy installation · Automatic rear wheel chocks Platform front wheel stops **Specifications:** · Base plate levelling system Runway Length 4,836mm · Self-lubricating bushings in pivot points Lowered Height 292mm · ALI gold certified lift Maximum Rise 1,882mm Made in Italy 6,500mm **Overall Length** Overall Width 2.276mm **Specifications:** 5,486mm 3 Phase 415V Runway Length Maximum Wheelbase 5,029mm FSA11 Space Between Platforms 1,016mm Runway Width 647mm \$**27,00**0 1.850mm Maximum Rise Minimum Lowered Height 273mm **Overall Length** 7,035mm **Overall Width** 2,311mm OR \$149 PW⁺ SEE PAGE 30 FOR FINANCE DETAILS. 3 Phase 415V FSA14 5000 KG 46,70 OR \$257 PW⁺ SEE PAGE 30 FOR FINANCE DETAILS **Optional Accessories** LK-XA10-4 Lighting Kit \$1.475 ALK-NBS40-2 Internal Airline Kit \$1,300 FORWARD 3.1 Tonne Rolling Jacking Beam \$3,030 OR \$17 PW⁺ SEE PAGE 30 ORWARDLIFT RRJ71G 4 Post 4 Tonne Hoist Features: Features: EXCLUSIVE! Automatic ramp chocks with floor protection • 4 Tonne lifting capacity Single piece columns · Automatic ramp chocks with silencer cushions · Hydraulic cylinder and lift mechanism under runway · Hydraulic cylinder and lift mechanism under runway Durable powder coated finish Durable powder coated finish Specifications: • Design registered for Australia and New Zealand **INCLUDES Overall Length Specifications:** 2 YEAR Overall Width **Overall Length** 5,337mm (Including ramps) WARRANTY Column Inside Width **Overall Width** 3,276mm (Including motor) Height of Columns Column Inside Width 2.718mm Maximum Lifting Height Height of Columns 2,221mm Maximum Wheelbase Maximum Lifting Height 1,962mm Width of Runways Maximum Wheelbase 3,861mm Width Between Runways 508mm **Rise Time at Rated Capacity** Width of Runwavs 1.000mm Width Between Runways 3 Phase 415V Rise Time at Rated Capacity Approx. 55 Seconds **COMBO DEAL** 3 Phase 415V CR4T - Blue 1x FC5760-14 Internal Air Line OR \$52 PW⁺ SEE PAGE 30 OR \$107 PW⁺ SEE PAGE 30 FOR FINANCE DETAILS.

CR14EL 6.3 Tonne Hoist & Two Jacking Beam Combo

- · Heavy duty high-performance cable and sheaves system

Includes 1x CR14EL, 2x RRJ71G Jacking Beams &

FOR FINANCE DETAILS.

7,188mm (Including ramps) Approx. 72 Seconds



LONG

3,570mm (Including motor) 2,953mm 2,299mm 2.000mm 5.461mm 508mm 1,168mm





11

Also Available

DRWARDLIFT

5 Tonne Wheel Alignment Scissor Hoist

CR4T-GREY 3 Phase 415V - Grev \$9.500 OR \$52 PW⁺ SEE PAGE 30. CR4T-240V Single Phase 240 Volt \$9,500 OR \$52 PW⁺ SEE PAGE 30

Optional Accessories

NRJ45G-AP	2 Tonne Air/Hyd Jacking Beam	\$3,030 OR \$17 PW ⁺ SEE PAGE 30
RJ4500AP	2 Tonne Air/Hyd Jacking Beam	\$3,030 OR \$17 PW ⁺ SEE PAGE 30
AK4TBL	Bolt-on Wheel Alignment Deck Kit	\$3,580 OR \$20 PW ⁺ SEE PAGE 30





CR14EL	Extra Long	\$15,585 OR \$86 PW ⁺ SEE PAGE 30
RRJ71G	3.1 Tonne Air/Hyd Jacking Beam	\$3,030 OR \$17 PW ⁺ SEE PAGE 30
FC5760-14	Internal Air Line Kit	\$850

Optional Accessories

S100137M	Bolt on Alignment Kit for CR14EL	\$5,380 OR \$30 PW ⁺ SEE PAGE 30
FC5663Y	Work Step	\$699



DRWARD



WHEEL ALIGNMENT

3D HD Wheel Alignment

- The perfect balance of convenience, ease of use and quality
- High definition cameras height adjustable with manual controls
- Quarterly updates of the data bank for clear,
- rapid selection of different versions of vehicles • Simple, intuitive graphics with rapid selection keys and icons
- Quick, precise measurements with value adjustments in real time
- Compact targets with no electronics and batteries

Features:

- Cabinet
 Computer with WINDOWS 10 operating system
- 27" TFT monitor, colour printer, USB keyboard, mouse
- Four 4-point clamps, 12-24" with universal grips and targets
- Camera support with manual control
- Brake pedal lock, steering lock
- Wheel alignment software and database for CARS
 DWA2500

\$**15,292**

OR \$84 PW[†] SEE PAGE 30 FOR FINANCE DETAILS.



CEMB

Car Wheel Alignment - Complete Version

CCD sensor technology, featuring state-of-the-art electronic components enables a quick and accurate measurement of all alignment parameters by simply following a procedure field tested through many years of experience.

- More than 55,000 vehicles and is constantly updated
- New vehicle model ranking for fast selection
- MEMS accelerometer provides more stable and accurate data without being affected by shock sensitivity
 User friendly software
- AUDIT function can identify driving problems, App for remote control smartphone or tablet
- Optional CCD ADAS Kit for fast positioning of the vehicle before performing ADAS diagnostic servicing
 DWA1100

\$16,999

OR \$94 PW[†] SEE PAGE 30 FOR FINANCE DETAILS.



3D HD Wheel Alignment for Cars and Light Trucks

- With movable camera automatically adjustable with lift height
- Frontal assistance video camera to help get onto the lift
- Wheel base, track and diagonal measurements to prevent damage from accidents
- Compact targets with no electronics and batteries

Features:Cabinet

- Computer with WINDOWS 10 operating system
- 43" TFT monitor, colour printer, Wi-Fi keyboard, loudspeakers,
- front webcam, Wi-Fi pen drive
- Four 4-point clamps, 12-24" with universal grips and targets
- Camera support with manual control
- Brake pedal lock, steering lock
 Wheel alignment software and database for CARS

• wheel alignment **DWA3500**

^{\$}19,985

OR \$110 PW⁺ SEE PAGE 30 FOR FINANCE DETAILS.



Argos Drivethru Contactless Wheel Alignment Inspection System

Brand new to NZ, this hi-tech reception lane provides a complete alignment check in seconds and gives any workshop the opportunity to significantly increase their profitability. Installing the ARGOS Drive thru allows ALL vehicles booked for service to have a free alignment test added to the service work requested. If an alignment issue is identified, you can sell the alignment service as added value. A typical workshop will likely see an increase of 500% in alignment jobs, simply by testing more vehicles and recommending the service.

- Full alignment check in seconds
- Complete and highly professional service
- Increases customer satisfaction and loyalty
- Minimum effort, maximum performance
- Clear and easy-to-understand diagnostic reports that can be shared directly via WhatsApp, SMS or Email

ARGOS Drive thru is extremely smart, simple and highly effective at increasing your value offer. To see if this is something for your business call us for a consultation.

RGOSDT FROM \$41,075 OR \$227 PW^t SEE PAGE 30 FOR FINANCE DETAILS.





WHEEL ALIGNMENT



EXCLUSIVE!

EXCLUSIVE!

3D Wheel Alignment Systems

V2260 & V2280 featuring our latest operating system

Now there's an advanced 3D imaging alignment system that doesn't require lots of training or experience to operate. With the proven XD target and camera system, the V2280 and V2260 features advanced technology, combined with the simplest, most intuitive software we've ever offered providing the essential tools for any alignment tech. It's the best of both worlds.

Features:

- · Software designed together with technicians around the core functions: you never wait for the system
- Cloud based reporting option: retrieve, print or send your reports from any internet connected PC or mobile device · Intelligent and predictive alignment workflow for your selected vehicle without unnecessary steps
- · Compensate, warn and interactions lets you perform your work fast with professional results
- Video speed cameras: constantly monitor the alignment
- · Rolling compensation time reduced 35% compared to previous models
- Vehicle dimensions, cross diagonals, rolling radius, EZ Toe, EZ Access (wheels off)
- Automatic tracking camera beam on the V2280
- Manual movable camera beam on the V2260
- Flexible cabinet position can be located anywhere in the bay
- · Optional mobility base
- 1 Year of free specification updates
- 2 Years Warranty
- · Manufactured in Italy
- EEWAEU543TH4 V2260 Manual Movable Camera Beam \$26,900 OR \$148 PW[†] SEE PAGE 30 EEWAEU544TH4 - V2280 Automatic Tracking Camera Beam - \$34,350 OR \$189 PW⁺ SEE PAGE 30



OR \$148 PW⁺SEE PAGE 30 FOR FINANCE DETAILS.



JohnBean

3D Wheel Alignment System V2380 featuring our latest operating system Features:

- Integrated Operation Help
- OEM vehicle specifications (35+ years)
- 3D Animation Help
- ADAS information
- Save Print Reports to Cloud
- Network Updates for Software and Specs
- VODI™ Vehicle Orientation Directional Indicator
- Remote Display Supported
- Automatic Lift Tracking
- Fastest rolling compensation and caster check
- Live Thrust Angle
- Live Caster, Camber and Toe Turntables
- Live Caster, Camber and Toe Elevated
- Toe Out on Turns and Maximum Turn
- Caster and SAI Turntables
- EZ-Toe
- A-Arm Adjust and Live Cradle Adjustment
- Drag Link and Single Tie Rod Adjustment
- Live advanced vehicle dimensions
- Cross Diagonals and Rolling Radius
- Short bay installation
- AC400 No Rim Contact Mounting Clamps
- (grabs onto the tyre, without touching the rim)
- Audit Alignment Process (2 Machines in One)
- · Optional mobility kit
- Optional AC100 H-Style Mounting Clamps
- 1 Year of free specification updates
- 2 Year Warranty
- Manufactured in





EEWAEU545TB4

\$**36,**9 OR \$203 PW⁺ SEE PAGE 30 FOR FINANCE DETAILS.



Advanced Vehicle Dimensions





Computerized Wheel Balancer

Features:

- Automatic Offset & Diameter data entry
- Static, AL1, AL2 & AL3 balancing modules
- Wheel guard with automatic start function (Removable)
- Self diagnosis and self calibration
- LED wheel position indicator
- Foot pedal brake to stabilize tyres and position weights accurately
- Large flange and cone for balancing tyres, such as Transit, Iveco (Optional) **Specifications:**

+/- 1g

10-24"

Balancing Accuracy Rim Diameter Maximum Wheel Weight Balancing Speed Cycle Time CEN-425

nt 65kg 200rpm 8 Seconds

\$2,699



Auto Data Entry LCD Wheel Balancer

- Features:
- Professional balancing for cars, lightweight truck, and vans
- Automatic data entry
- Automatic wheel positioning
- LED work-light and laser line
- Electronic input of wheel diameter and distance with QP Quick Program function: Automatically activated the balancing programs, avoiding keypad selection
- Low RPM balancing for reduced cycle time and increased lifespan
- Three modes to position the adhesive weights with the weight holder clip (optional), with the 6 o'clock laser indicator or manually at 12 o'clock
- One touch program for concealing counterweights behind spokes

S63E

\$**5,69**5

OR \$31 PW⁺ SEE PAGE 30 FOR FINANCE DETAILS.

Optional Accessory

S63EAWD Automatic Wheel \$849 Width Measurement

Tyre Changer 11-24"

- Features:
- Pneumatic tilting post controlled by foot pedal
- One touch locking of demount head vertical / horizontal position
- Foot pedal assembly is made of high quality steel
- Alloy clamping jaws, designed to be easily replaced when worn out
 Dismounting head is made of stainless steel, with plastic inserts for protecting the rim
 - mounting nead is made of stainless s

Specifications: Dismounting

Dismounting 11-26" Rims Maximum Tyre Diameter 1,143mm Maximum Tyre Width 355mm Single & 3 Phase Available CEN-990

\$3,295

OR \$18 PW⁺SEE PAGE 30 FOR FINANCE DETAILS.

Also Available

 CEN-990HA
 Туге Changer w/
 \$4,795 OR \$26

 Helper Arm & Bead Blaster
 PW⁺ SEE PAGE 30



Optional Accessory CEN-HF200 Helper Arm for CEN990 \$1,500

Professional Tilt-Back Tyre Changer Features:

- Tilt-back tyre changer with CE quick tyre inflation system
- Sice patented demount head design
- Simultaneous pneumatic horizontal and vertical arm locking
- Self-centering jaws with two clamping cylinders
- Powerful 31KN bead braker with dual-adjustable blade and enlarged wheel pad

12-24"

14-27"

- Bead braker stroke limiter
- Front extractable pedal assembly
- 220V variable speed moto-invertor

Specifications:

Outside Clamping Inside Clamping S43 GP

\$8,295 OR \$46 PW⁺ SEE PAGE 30 FOR FINANCE DETAILS.

Optional Accessory PT 230 Helper Arm for S43 GP \$2,899



CEN-990





.....



5 43

200









EXCLUSIVE!

B300L Wheel Balancer with Laser Guidance

The wheel balancer for tyre shops, car dealerships and garages with intuitive display in the weight tray.

Features:

- · Patented VPI measurement technique for uncompromised accuracy
- · Pinpoint 5 o'clock laser to accurately position adhesive weights first time • Semi-automatic input of offset and rim diameter via 2D Gauge arm
- · Automatic non-contact rim width acquisition via Smart Sonar
- · Automatic pre-selection of balancing mode
- · Hide adhesive weights behind spokes so not to be seen
- Manufactured in Italy

Specifications:

Reduced Measurement Time	4.5 Sec
Shaft Diameter	40mm
Maximum Rim Diameter	32"
Maximum Rim Width	20"
Maximum Tyre Diameter	42"
Maximum Tyre Weight	70kg

EEWB573AE1



FOR FINANCE DETAILS.



Optional Accessory

EAK0306G66A Universal Wheel Lifter \$2,050

B600P Wheel Balancer with Power Clamp Features:

- · New touchscreen, user-friendly interface on a flat panel, resistive touch display • VPI Measurement Technique
- The B600 series comes with the patented virtual plan imaging (VPI) technique which ensures accurate balancing results, while being insensitive to ambient conditions
- The Smart Sonar automatically detects rim width and the measuring run is started as soon as the wheel guard has been completely lowered 30% time savings compared to manual input
- . The patented electro-mechanical power clamp always clamps the wheel accurately with a constant force, which is most important for every balancing operation
- easyWEIGHT

EXCLUSIVE!

· Pinpoint indicator light - the accurate, fast and easy solution to position adhesive weight on the wheel

Specifications:

opeonications.	
Shaft Diameter	40mm
Measuring Speed	200rpm
Balancing Accuracy	1g/0.7°
Rim Diameter (Manual)	8-32"
Rim Diameter (Semi Automatic)	20"
Rim Width (Smart Sonar)	3-15"
Maximum Wheel Width	20"
Maximum Wheel Diameter	42"
EEWB576APE1	





Optional Accessory

JohnBean

EAK0306G66A Universal Wheel Lifter \$2,050 **T6000T 26" Tilt-Back Tyre Changer with Helper Arm**

EXCLUSIVE

Features: • MH 320 PRO Helper arm

T5345T 24" Tilt-Back Tyre Changer with Helper Arm

Under table inflation

JohnBean

- · PROSpeed self-adjustable speed system;
- Automatic speed control
- First speed as low as 7rpm
- Second speed auto-adjusts between 7 and 18rpm
- Double-acting bead breaker cylinder
- · Pedal operated pneumatic tilt-back post · Post pneumatically locked in working position
- · Pedal operated inflator
- · Toolbox with integrated pressure gauge • Optional: Plus Kit

- **Specifications:**
- Inner Clamping Range 12-24' 10-24" Outer Clamping Range Maximum Wheel Width 330mm Maximum Wheel Diameter 1,000mm Compressed Air Supply 116-174psi Single Phase 240 Volt 15 Amp

EEWH572AEQ

1,950 OR \$66 PW⁺ SEE PAGE 30

FOR FINANCE DETAILS.



- XCUSIVE
 - Features: • MH 320 PRO Helper arm
 - Under table inflation
 - · PROSpeed self-adjustable speed system;
 - Automatic speed control
 - First speed as low as 7rpm
 - · Second speed auto-adjusts between 7 and 18rpm
 - Double-acting bead breaker cylinder
 - · Pedal operated pneumatic tilt-back post
 - Post pneumatically locked in working position
 - · Pedal operated inflator
 - · Toolbox with integrated pressure gauge

• Optional: Plus Kit ocifications S

Specifications:	
Inner Clamping Range	14-26"
Outer Clamping Range	12-26"
Maximum Wheel Width	430mm
Maximum Wheel Diameter	1,200mm
Compressed Air Supply	116-174psi
Single Phase 240 Volt 15 Amp	

EEWH529AER

3.750

OR \$76 PW⁺ SEE PAGE 30 FOR FINANCE DETAILS.





JohnBeen

Optional Accessory EAK0279G89A Wheel Lifter for T5345T \$2,350 HOF04030564 Plus Kit for JBC Tyre Changer \$2,050



JohnBean



Optional Accessory		
EAK0279G87A	Wheel Lifter for T6000T	\$2,350
H0F04030564	Plus Kit for JBC Tyre Changer	\$2,050



Digital Wheel Balancer 3D

Fast and easy to use with Virtual Sonar technology giving immediate detection of parameters for any wheel up to 75kg, no manual data entry required. Balancing program selection depends on user preference with Auto Adaptive Mode and electromagnetic brake locking the wheel in exact weight position for higher accuracy correction.

· Clip on or stick on ER10PR0

^{\$}5,055 OR \$28 PW[†]SEE PAGE 30 FOR FINANCE DETAILS



CEMB


Diagnostic Wheel Balancer Entry Ergonomic Autoadaptive™ OPB Wheel Balancer With fully automatic Spotter Laser System for best correction possible (no comebacks). This top-of-the-range wheel balancer, in a matter of seconds automatically detects all wheel dimensions, unbalance, internal and external wheel and rim eccentricity, tread-depth Specifications: and conicity without manual input or intervention. Balancing Speed Below 100rpm • Twin laser beams for exact weight positioning 5 Seconds Average Cycle Time Rim Width up to 510mm (20") Advanced diagnostic capabilities identify values of conicity, tread-depth, **Rim Diameter** up to 762mm (30") and eccentricity of the rim alone Tyre Diameter up to 1,067mm (42") Specifications: Max. Wheel Weight 75kg **Balancing Speed** 100rpm Shaft Diameter 40mm (1.1/2") Average Cycle Time 4.7 Seconds Shipping Weight 168kg **Rim Width** up to 510mm (20") 220V AC 50/60Hz 1-Phase Power **Rim Diameter** up to 765mm (30") \odot ER72TD Max. Wheel Weight 75ka nto Adam **ER100EV0** \$**9,99**5 ф 0рв 7,545 OR \$55 PW⁺ SEE PAGE 30 FOR FINANCE DETAILS. OR \$97 PW⁺ SEE PAGE 30 FOR FINANCE DETAILS. SPOTTER EE72 BRAKE /ANUAI CEMB CEMB **Tyre Repair Products Starter Pack Tyre Repair Tools Starter Pack** Includes: Includes: • Quick Fix M6 Maxiseal 6mm Box (6016) • Rubber Scraper (933) **COMBO** Carbide Cutter 100mm Long (270) • Spiral Cement Tool (915)

AutoAdaptive

R GI

AUT

BRAKE



- Vulcanizing Fluid 235mL (760)
- Ball Bearing Stitcher 1/32 (938)
- Security Coat 470mL (738) • Rub-O-Matic Aerosol 438mL (704A)



Digital Wheel Balancer 3D with Laser Beam

Fast and easy to use with Virtual Sonar technology giving immediate detection of parameters for any wheel up to 75kg, no manual data entry required. Ergofast design give best possible working conditions with easy access to internal parts of the rim and all accessories are within reach. Balancing program selection depends on user preference with Auto Adaptive Mode and Laser Beam Guidance for fast and correct counterweight selection and positioning.



- Contourcup Thread 36g MT42-186 (TCW210-36EXP)
- Gun Air Vacuum Kit (4195300K)
- Low Speed Buffer (S1032AC)
- Short Quick Change Arbor 13mm (S1046)





 \square BRAK

Limit 1 Kit Per Customer.

DEAL

Limit 1 Kit Per Customer







EC





Automatic Tyre Changer

Ideal for use in professional repair shops and tyre shops. Designed to operate on car and light commercial vehicle wheels. Supplied standard with the HP2 side presser, it allows easily and correctly operating on run-flat and UHP tyres up to 26".

- Rear tilting post and simultaneous hexagonal and horizontal arm locking system, vertical arm with spring return • Self-centering plate with 12-26" locking capacity, double rotation and two speeds
- Body with extractable pedal unit to facilitate technical service, robust reduction unit, CE-certified inflation pressure
- limiter and pedal-driven inflation device. Supplied standard with a functional tool tray on the left-hand side • Bead breaker with double-acting cylinder, articulated blade and adjustable bead breaker blade penetration stroke limiter

Specifications:

Clamping Capacity 12-26" Max Wheel Diameter 1,200mm Max Wheel Width 340mm **Turntable Speed** 6-12rpm Machine Weight 355kg

Models Available:

JR645230 - Single Phase 240 Volt JR645415 - 3 Phase 415 Volt

6,966 OR \$38 PW⁺ SEE PAGE 30

FOR FINANCE DETAILS.



Passenger Automatic Tyre Changer

Specifications: Inner Clamping Outer Clamping Tool Working Span Maximum Wheel Diameter Bead Breaker Force Electric Motor **Chuck Rotation Speed** Maximum Torque Turntable HP641SD24FIPLUS

12"/24.1/2" 10"/22" 8-24" 1,050mm (41") 3,600kg 230/400V, 50Hz, 0.8-1.1kW 6.5-13rpm 1,200Mn (885ft/lbs)

3,495

OR \$74 PW⁺SEE PAGE 30 FOR FINANCE DETAILS.





Speedplate EBA Pro System Single Finger Plates for Wheel Balancers. Made in the USA. Features:

• Highly precise and maintains accuracy · Extremely fast and easy to use





Budler



 Suitable for wheel balancers with a 40mm shaft (reducer sleeves available) E405-400-13 - 5 Stud Single Plate - \$799 E406-400-13 - 6 Stud Single Plate - \$850





M140-818-10 Handle for Autoclamp Applications \$250

Commercial Super Fast Truck Tyre Changer 14-24.5"

The Navigator 101 is a one-of-a-kind. Its uniqueness is in the operative system patented by Butler. It is equipped with four rollers with a unique form, positioned on the two sides of the wheel in diametrically opposite positions. With this system, the dismounting of the tyre with bead breakers is very simple and natural: while the anterior bead breakers keep the bead in the drop centre, the posterior ones continue their course until the dismounting is complete.



Truck Tyre Changer

. Universal tyre changer for trucks, buses and industrial vehicles

- Italian made
- Portable control stand for maximum control
- Tubed or tubeless wheels, with groove rim or with split ring rim
- · Self centering chuck for 14-26" wheels
- Clockwise & Anti-clockwise rotation
- Hydraulic operated carriage left & right
- Powerful Bead Breaker up to 14,000N
- Electric motor with overload cut-out
- Pressure gauge and safety valves on hydraulic system
- Max Wheel Diameter: 1,400mm
- Max Wheel Width 695mm

S52A



OR \$75 PW⁺ SEE PAGE 30 FOR FINANCE DETAILS.



Truck Wheel Balancer

CEMB balancer for truck wheels, heavy duty truck service shops, municipalities, fleet truck tire service companies and all commercial truck tires. CEMB's C212 comes fully assembled.

Features:

- C212 balances steel & light alloy wheels of cars, light & heavy commercial trucks and bus thanks to a 40mm shaft and a large assortment of adaptors and cones standard
- Pneumatic stationary brake useful during wheel mounting and counterweight application
- · Pedal operated pneumatic lift (soft type) enables excellent centering accuracy of the wheel on the shaft
- Automatic Distance & Diameter Entry (2D)
- Fully Automatic Cycle with Breaking
- 51" Wheel Guard
- Self-Diagnosis and Self-Calibration
- Optimization program for compensation of rim and tire unbalance • "Static" program-plus 4 ALU programs for PAX, light alloy or special shaped rims
- One Button Split & Hidden Weight Program
- Direct weight location program (no re-positioning of stick-on weights)

Specifications:

- Power Supply Wheel Clamping Type Maximum Rim Diameter Maximum Rim Width Maximum Tyre Diameter
- 220V, 1ph, Air Manual 30" (765mm) 20" (510mm) 51" (1,295mm)











EXCLUSIVE!

6.5HP 196cc Petrol Compressor with **Champion Engine with 70L Tank**

70L

An ideal go anywhere petrol driven compressor that can be easily moved around or mounted to the flat deck of a service vehicle by removing the wheels. The powerful 196cc Kohler engine and 3 cylinder cast iron pump delivers 19.4 CFM of air to power most air tools.

Specifications:

Tank Capacity Air Displacement Pressure Power Free Speed Dimensions

550L/min (19.4 CFM) 6-8 Bar (87-116psi) 6.5HP, 196cc engine with recoil start 3,300rpm 1,150 x 450 x 780mm (LxWxH)

AFP6570

^{\$2,007}





3.0HP Piston Compressor

100L

2

1,250rpm

PR 100/3M, 3Hp, 2.2kW, 230V / 1ph - 100L Tank Compressor Pump: K 17 (K Series)

400L/min (14.1 CFM)

Specifications:

Tank Capacity Air Displacement Free Speed Cylinders Power Noise Voltage Weight

3HP (2.2kW) 75dB(A) Maximum 230V / 1 Phase / 50Hz 73kg PR100/3M

\$1,634





7.5 HP Belt Driven Compressor with 300L Tank

MEPS 2 motor. Ball valves: 2pc. Soft start CE vertical pressure switch + magnetic starter.

Specifications: Tank Capacity Air Displacement Pressure Power Free Speed Voltage/Frequency AF38

300L 7.5HP

885L/min (31 CFM) 6-8 Bar (87-116psi) 2,800rpm 415V/50Hz



FOR FINANCE DETAILS.



<u>dirforce</u>

4.0HP Piston Compressor Compressor Piston PR 200/4T, 4.0HP, 3kW, 400V / 3ph - 200L Tank

Specifications: Tank Capacity

Power

EXCLUSIVE!

200L Air Displacement 540L/min (19.1 CFM) 10 Bar (145psi) Pressure Free Speed 1,100rpm Cylinders 2 4HP (3kW) 400V / 3 Phase / 50Hz Voltage Weight 96kg PR200/4T

^{\$2,057}





ALL PRICING EXCLUDES GST, DELIVERY AND INSTALLATION

MADE IN







On-Car Brake Lathe Package (X9 Series)

High-Performance Expandable Platform

Features:

- Rigid X-frame chassis · Powerful belt driven high torque drivetrain
- · Integrated super-bright LED light
- · Patented one-touch lateral run-out compensation
- DRO live digital computer display
- One-piece mounting adaptors
- · Cross platform compatibility
- · Speed-lock cutting head
- · Fast, but accurate at only 6-8 minutes per rotor
- Once the cut is initiated the technician can complete other work
- · Approved by most OEMs

Includes:

- X9 Series lathe with digital read out
- 4-wheel adjustable trolley with adaptors storage
- · Australian adaptor package
- · Comprehensive accessories package including silencers and cutting tips Including point-of-sale pack

PFM X9



^{\$}16,750 OR \$92 PW⁺SEE PAGE 30 FOR FINANCE DETAILS.



EPRO-CUT

Double-Thick Silencer/Chip Deflector 50-754



PRO-CUT

EXCLUSIVE!

Bench Brake Lathe Package

Switching from resurfacing brake discs to drums takes merely seconds with the P2 quick change cutting head. Feed direction is automatically changed as you spin and lock down the head with just one lever. The power plant of the B17 is a quiet DC motor which provides smooth operation across a wide range of discs and drums.

The B17 is equipped with our most advanced electronics package which tracks lathe usage and provides service reminders. All of that and it's mounted on a mobile tool cabinet to safely store all your necessary adaptors and accessories. You just can't beat the B17's quality, precision and innovation from the folks who perfected on-car lathes.

Features:

- LED arbor light ring • P2 quick change cutting head
- · Mobile toolbox trolley
- · Small, but powerful design
- Digital interface
- New generation electronics


Includes:

- B-17 lathe with digital read out
- Mobile toolbox trolley with storage trays for accessories
- · Quick chuck mounting kit
- Taper cone mounting kit
- Comprehensive accessories package including silencers and cutting tips **PCB-17**

3,50

OR \$74 PW⁺SEE PAGE 30 FOR FINANCE DETAILS.

Includes quick chuck and taper cone mounting kit





PRO-CUT

Standard Silencer/Chip Deflector

50-744

\$**8**0

EPRO-CUT

Premium Carbide Cutting Tips & Screw 10pc 50-742



EPRO-CUT

TAKE SALE STOCKTAKE SALE STOCKTAKE

On-the-Truck Disc Lathe

The TD 502 machine completely changes the concept of disc reconditioning in trucks and buses. No more time loss while disassembling the disc for bench turning. Now machining operations can be done directly on the hub. This revolutionary idea has lead to the creation of a machine that minimizes the set-up time. It is mounted on a swinging and height-adjustable





EXCLUSIVE!

self-aligning saddle that always guarantees the perfect matching between the machine and the hub (with no need for further alignment or centering operations with a comparator). **TD502**

OR \$33 PW⁺SEE PAGE 30 FOR FINANCE DETAILS.





BRAKE SERVICE



BM3010 Brake Tester

Good brake maintenance is essential for the safety of everyone on the road. It reduces stopping distance, pulling of vehicle left or right under braking, and accidental failure in adverse conditions. In New Zealand this is especially important because of the types of road conditions we are faced with due to our unique terrain and vehicle fleet.

The importance of good brakes is so high, that NZ Police commissioned 6 BM Equipment mobile brake roller testers that are being deployed across NZ to randomly test our truck fleet for safety. But road safety also applies to passenger vehicles who share the same roads.

BM Equipment also manufactures several different models of roller brake testers for light vehicles. Models vary from mobile/on-ground to in-ground for both one bed and split bed installation. All models are based on the same X010 electronics and measuring system and have various read-out options including the BM FlexiCheck that sends test result to a PC, laptop, PDA or mobile phone for ease of result sharing/recording. The key to an accurate reading is slowing the speed of brake application. A gradual increase in pressure on the brake foot pedal provides a good assessment of braking performance across the entire braking force range to highlights any performance issues, imbalances and anomalies. With over 800 BM Equipment brake roller testers in operation in NZ already, choosing BM is a wise decision. If you are looking to add or replace an existing brake roller, give our equipment specialist team a call and arrange a free consultation. We have the knowledge, expertise and understanding of the NZ car parc to provide a tailor-made solution just right for you and your clients. **CD112009**



OR \$141 PW⁺ SEE PAGE 30 FOR FINANCE DETAILS.



TEST EQUIPMENT

BM20200 - Above Ground Mobile Truck Brake tester


The BM20200 roller brake tester is designed for direct on-ground installation without need of civil work. Can be retro fitted to existing pits or used for mobile roadside testing. It requires only approximately 10 minutes for one person to set it up for operation.

• Readout Options - Dial display (free standing or wall mounted) or PC control

- Axle Capacity: 13/20 tonne
- Optional automatic axle weighing and vehicle total weight
- Test of 4x4, 6x4 and 8x6 driven vehicles
- Optional cable or radio pedal force meter
- Optional cable or radio air/hydraulic pressure system
- Possibility to create a mobile test lane concept consisting of:
- BM605 tacho tester
- Optional axle load simulation
- CD111015







BM3010 roller brake tester on-ground – 3D animation



Test result display – can be column wall or trolley mounted




BM FlexCheck on smartphone and tablet





BM20200 used for roadside testing







Dial display for testing equipment





BM FlexCheck on smartphone and tablet

ALL PRICING EXCLUDES GST, DELIVERY AND INSTALLATION 2

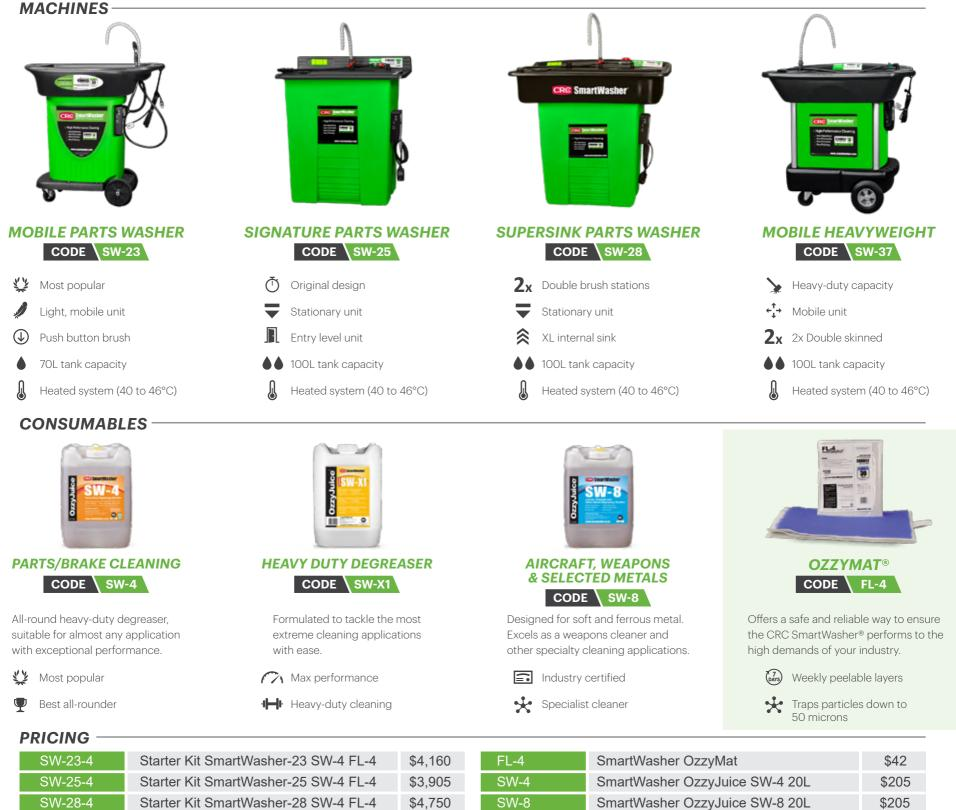


CRC® PART WASHERS



SMARTER & SAFER SOLUTION

The CRC SmartWasher[®] is a manual parts washer that replaces traditional solvent or aqueous alternatives. It uses a non hazardous, non-flammable, water-based degreasing solution that offers a superior cleaning performance as powerful as solvents while being safer for the user.



PROMOTION

SW-37-X1

SW-37-4

SmartWasher OzzyJuice SW-X1 18.9L

Contact your local store for pricing on other models not listed.

All starter kits include enough fluid and mats to commission the machine.



\$5,630

\$5,895

*Purchase any CRC SmartWasher + start-up kit and receive a BONUS gift. Fluids in start-up kit vary depending on machine purchase. Promotion period: 01/01/2024 to 31/03/2024. While stocks last. Terms and conditions apply. Promotion only applies to the following SKUs: SW-23 kit, SW-25 kit, SW-28 Kit, and SW-37 kit. Hunting & Fishing gift card terms also apply.

SW-X1



Starter Kit SmartWasher-37 SW-4 FL-4

Starter Kit SmartWasher-37 SW-X1 FL-4



\$265









Ultrasonic Cleaner 120W 3L Features:

- 120W ultrasonic power/100W heating power
- · Supplied with metal basket
- Stainless steel tank
- Digital timer
- Digital temperature setting

Specifications: Inner Dimensions 240 x 140 x 100mm (LxWxH) ET3201A



Ultrasonic Cleaner 240W 10L

- Features:
- 40kHz frequency
- Drainage tap
- · Supplied with metal basket
- Stainless steel tank Digital timer
- Digital temperature setting
- **Specifications:**

Inner Dimensions 330 x 270 x 150mm (LxWxH) ET3202A



Ultrasonic Cleaner 600W 30L Features:

- Dual 33kHz (coarse)/40kHz (intensive) frequency
- 600W ultrasonic power/ 500W heating power
- Drainage tap
- · Supplied with metal basket
- Stainless steel tank
- Digital timer (1-99 minutes working time)
- Digital temperature setting (0-80°C range)
- Specifications:

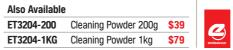
Inner Dimensions 500 x 300 x 200mm (LxWxH) ET3203A













Also Available	•	
ET3204-200	Cleaning Powder 200g	\$39
ET3204-1KG	Cleaning Powder 1kg	\$79



ALL PRICING EXCLUDES GST, DELIVERY AND INSTALLATION



GENERAL GARAGE

Brake Check

Compact brake testing instrument offering most of the same features as the Brake-Testa

- Portable with rechargeable battery
- · Uses accelerometer technology
- Can be downloaded to a PC • Wireless printer available
- Automatic triggering
- · GPS equipped model also available to provide test location details **BRAKECHECK 2**



Circuitlink





Headlight Beamsetter

Digital lux meter 1,660mm column in blue. Three wheel stable base with adjustable inclination setting top mirror visor adjustment to ensure centre line of front bumper. Stability level with sliding mechanism with self lubricated nylon skates for easy operation of height adjustment.





Laser Labs Inspector II Tint Meter

- Includes:
- Two N.I.S.T. traceable reference samples
- User manual
- · Certificate of Accuracy · Carrying case

\$**399**

- Tint law card
- TMI2



Also Available TME2 Enforcer II Tint Meter \$359

Lifting Platform

. The aggregate lifting table can be used universally, thus making it excellent for safely removing and installing engines, gearboxes, HV batteries and chassis components from a wide range of manufacturers

1,000kg

635mm

1,965mm

Foot operated

• Fully mobile

ASER ABS

- Highly stable lifting Specifications
- Specifications: Capacity

Minimum Height Maximum Height

KT100XT

J,Y OR \$34 PW⁺SEE PAGE 30 FOR FINANCE DETAILS.



DRWARDLIFT

Digital Headlight Beam Tester

Some modern cars have headlights that use Matrix, DLA and ILS beam technology to improve driver visibility while at the same time reducing glare for oncoming traffic and pedestrians. Improved road safety is achieved by specifically targeting where the light does/doesn't reach.

- Available Reading: halogen, xenon, LED, low beam, high beam, fog beam
- Software Update: USB Key, LAN configuration through RS232.

\$ ĥ







DIAGNOSTICS



NOW

INCLUDES

TOPOLOGY

NETWORK

MAPPING

MaxiSys 8" Diagnostic Scan Tool The MS906PRO is a complete re-design of the biggest selling Autel model, the MS906BT. Using the latest technology, updated Android OS, and a redesigned user interface the MS906PRO is a "must have" for any Kiwi workshop. Featuring an 8" Screen, and new FD CAN/DolP compatible V200 Bluetooth VCI the MS906PRO is compatible with most vehicles on the market today, and future technologies to come.

- ADAS Calibration (subscription required) • Enhanced all system AutoSCAN with ADAS identification
- PreSCAN and PostSCAN diagnostic reports
- Bi-directional controls / data logging
- · Customer diagnostics reports / print and save easily
- 25 service functions
- Andriod 7.0 operating system
- Octa-core processor
- 128GB memory/4GB ram
- Includes Bluetooh VCI 200
- 11,600Ah battery
- 8" Touchscreen
- 16MP rear camera /
- 5MP front camera Compatible with BT506

battery testers **MS906PR0**

^{\$}4,195 OR \$25 PW[†] SEE PAGE 30

FOR FINANCE DETAILS.

AUTEL

MaxiSys 3rd Gen 10" Diagnostic Scan Tool

- Display 9.7" Touchscreen (1,536 x 2,048px)
 OS Android 7.0
- Processor 2.3GHz + 1.7GHz Octa-Core
- RAM 4GB
- · Upgraded Bluetooth VCI for faster speed and capability
- Network topology mapping for easy navigation
- · Relevant cases, troubleshooting with real-fix reference video library • Cloud based programming for BMW & Mercedes-Benz

MS909



FOR FINANCE DETAILS.



Also Available

MS909EV 7

Also Available

MS906PR0-TS

AUTEL

MaxiSys 3rd Gen 13" Scan Tool with Osciloscope

- Has all the features of the MS919 including:
- J2534 Pass Thru capability • 4 channel wireless oscilloscope
- Multi-meter
- Waveform generator
- · Can Bus Network checking ability via OBD2 PLUS
- Twice the storage capacity (256GB)
- 12.9" Touchscreen
- Split screen function

OR \$62 PW[†]SEE PAGE 30 FOR FINANCE DETAILS.

Also Available

ULTRAEV 760

 Supplied with MSOAK & MSOBD2KIT accessory kits **MSULTRA**





\$4,795 OR \$28

2 YEARS

SOFTWARE

UPDATES

PW⁺SEE PAGE 30

X-431 PR03 SE Mainline 10" Scantool

The X-431 PRO3 V5.0 is the latest "Mainline" Scantool from Launch. Featuring a custom designed 10" Tablet, and the latest DBSCar VII VCI. Functions of the PRO3 V5.0 can be further enhanced with optional TS GUN PRO, 02-2, BST-360, X-Prog 3, and HD3 add-on modules. Includes 3 Years Software Updates. X431PR03SE

\$4,7 15 OR \$23 PW⁺ SEE PAGE 30

FOR FINANCE DETAILS.



LAUNCH

X-431 PAD V2.0 Advanced 10" Scantool

The X-431 PAD V 2.0 is a high-end comprehensive Scantool updated in 2022. Featuring Duel 2.4 & 5GHz Wi-fi to allow simultaneous connection to Wi-Fi Internet network and to the J2534 enabled Smartlink C VCI. Enhanced Software including Native Cloud Based Programming for selected BMW, Mercedes Benz and Audi/VW Vehicles. The 10" Gorilla Glass screen provides excellent visibility in bright sunlight conditions. Can be further enhanced with Optional TS GUN PRO, 02-2, BST-360, X-Prog 3, and ADAS.



0

۲

X431PADV2.0





LAUNCH

X-431 PAD VII Premium 13" Scantool

The latest, premium model from Launch, The PAD VII is the highest featured Scantool currently available featuring a 13.2" screen that can be split to multitasking, 2.0GHz Octa-Core Processor, 256GB Memory and 8GB RAM running on a Android 9.0 platform. The Supplied Smartlink C VCI as well as being DoIP & FD CAN capable can also be used as an independent connection with Launch, OE, and even other Aftermarket Scantool brands. Enhanced Software including Native Cloud Based Programming for selected BMW, Mercedes Benz and Audi/VW Vehicles. Can be further enhanced with Optional TS GUN PRO, 02-2, BST-360, X-Prog 3, and ADAS. X431PADVII

3 YEARS SOFTWARE **UPDATES** INCLUDED



\$9,495 OR \$54

PW[†]SEE PAGE 30







OR \$50 PW⁺ SEE PAGE 30 FOR FINANCE DETAILS.

LAUNCH

9.150

\$





F7S-G Multi-Fleet Diagnostic Scan Tool

The FCar F7S-G Diagnostic Tablet is an all-in-one diagnostic and service maintenance solution ideal for truck and construction vehicles that also supports many popular brands of passenger vehicles. The platform is based on an Android Operating System and has built in Wi-Fi and Bluetooth so it can be used wherever you are around the vehicle. The tool supports powerful diagnostic functions, reset and special bia-directional functions, plus online updates to ensure fast and relevant diagnostic capability.

- Ruggedized Tablet with 10.1" Display
- All in one Diagnostic solution for Auto and Truck Professionals
- 64GB Internal SSD Storage
- Full Adaptor Packing including Pre-OBDII support for HD & Passenger Vehicles
- Single License renewal across all Diagnostic Software
- 2 Years Free Software Updates
- FCARF7S-G





FCOR

Automotive Diagnostic Scan Tool

Features:

- Fast and easy operation with intuitive layout
- Smart online software updates directly on the tablet
- 12 and 24 Volt system coverage
- Quick system search automatically scans all the vehicles systems
- Key programming, adas calibration and injector coding
- Service indicator reset, pre/post scan reporting
- Adaptations, recording and DPF regeneration
- J2534 compatible and diagnostics
- Made in Korea
- 2 Years Free software updates
- **Z5-SO** Z5 with OBD-II Adaptor Only **\$8,250** OR \$47 PW[†]
- **Z5-CTK** Z5 with Premium Adaptor Kit **\$9,650** OR \$55 PW[†]

FROM \$8,250

OR \$47 PW⁺SEE PAGE 30 FOR FINANCE DETAILS.

Specifications:

- Powerful Octa-core processor with Android 9 OS
- 8" Full HD LCD display
- Touch screen with 3 hard keys (Power, Volume + & -)
- 8 Megapixel auto-focus camera with led flash
- Loudspeaker, microphone, and standard audio jack
- Rechargeable 3,200mAh Li-Ion battery
- Operating voltage 9-30V
- Ambient lift, proximity, gyroscope, and accelerometer sensors
- 3x USB ports (1x USB 2.0 and 2x USB 3.0)
- RJ45 Ethernet, Wi-Fi 802.11 A/B/G/N and Bluetooth 4.2







PicoBNC+[™] 4 Channel Standard Oscilloscope Kit

Standard Diagnostic Kit includes the 4425A Picoscope module, PicoBNC+™ test probes, and accessories in a sturdy carrying case PQ178





PicoBNC+[™] 4 Channel EV Enhanced Oscilloscope Kit

Electric Vehicle (EV) kit includes special accessories and a new set of Guided Tests to provide comprehensive diagnostics capability for all types of EV (BEV, MHEV, PHEV, Fuel-cell), and ICE (Diesel, Gasoline, LPG) systems, including insulation and safety testing **PQ196**

Also Available

Z5-TRBK

\$9,103 OR \$50 PW⁺SEE PAGE 30 FOR FINANCE DETAILS.



Trade In Kit on G1,G2, G3 -

Conditions Apply

PW[†] SEE PAGE 30

TRADE-IN

OPTION

AVAILABLE

FOR G-SCAN OWNERS

\$6,750 OR \$51

PW[†]SEE PAGE 30

F3 and F5 Owners)











SmartSafe P01 EV/Hybrid Vehicle Scantool

The P01 Scantool is the world's first dedicated EV/Hybrid Vehicle Scantool.

Connection to the vehicle is via three different methods: • Dedicated Adaptor Connection to the Battery Pack

- Universal Jumper Connection to the Battery Pack
- OBD Connection to the Vehicle

Using the P01 Scantool technicians can view battery pack BMS data and Cell information including cell/module voltage, input/output current and power, battery temperature and more in real time.

EVP01

\$8,795 OR \$48 PW⁺ SEE PAGE 30 FOR FINANCE DETAILS.



LAUNCH

SmartSafe ET30 EV Battery Pack Airtightness Detector

The ET30 is high-precision non-destructive testing system. Using compressed air as a medium to exert controlled pressure on the inner cavity or outer surface of EV battery pack or EV Cooling System to be tested. Then using high-sensitivity sensors to detect the change of pressure, as to determine the sealing performance of the system being tested. This is required testing to ensure the safety of the EV Battery Pack for either General Servicing of the Vehicle or when the Battery Pack has been opened for repair.

EVET30

\$10,995 OR \$61 PW⁺ SEE PAGE 30

FOR FINANCE DETAILS.



LAUNCH

SmartSafe EP260 Integrated Battery Pack Charging and Discharging Unit

Employing state of the art charging and discharging techniques, and according to the charging and discharging characteristics of lead-acid batteries/lithium-ion batteries, the EP260 can carry out a variety of test and maintenance modes. This is suitable for the discharging, charging, cyclic charging and discharging tests of various lead-acid batteries and lithium-ion batteries. **EVEP260**



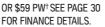
SmartSafe P03 EV/Hybrid Advanced Scantool

The P03 Scantool is the Advanced EV/Hybrid Vehicle Scantool from SmartSafe, including all the features and benefits of the P01 model and adds the following:

- Oscilloscope Module
- Insulation Detection/Testing Module
- Multimeter

Amp Testing/Current Clamp (Optional Extra)
 EVP03

^{\$10,695}





LAUNCH

SmartSafe EB240 Battery Pack Cell Equalizer

The EB240 EV Battery Pack Cell Balancer adopts the latest balance maintenance test technology which does not interfere with the BMS Management System. Its main use is for Lithium battery charge, discharge testing and cell balance maintenance. **EVEB240**

^{\$}21,950

OR \$121 PW⁺SEE PAGE 30 FOR FINANCE DETAILS.



LAUNCH

SmartSafe 12/24V DC Adjustable Digital Power Supply

An intelligent power supply for EV and ICE vehicles, designed with isolated low and high voltage modules to provide dual output. The DP750 can be remote controlled by bluetooth to adjust multiple working requirements. **EVDP750**

\$4,950 OR \$27 PW⁺ SEE PAGE 30 FOR FINANCE DETAILS.

ALL PRICING EXCLUDES GST, DELIVERY AND INSTALLATION 2

LAUNCH



LAUNCH





MaxiCharger AC Wallbox Electric Vehicle Charger with Tethered Type 2 Charging Cable Features: • Single phase up to 7.4kW/32A (MAXIEUACW7-C5-DG) • Three phase up to 22kW/32A (MAXIEUACW22-C5-4G-DG) • Up to 7 times faster than tradition AC chargers • Tethered Type 2 charging cable (5m) Dynamic load balancing • Wi-Fi, Bluetooth and ethernet connectivity • IK10 high impact resistance • IP65 rating (indoor or outdoor installation) • LED status indicators RFID card • Autel charge cloud portal and OCPP capability • Autel charge application (IOS and Android) - Start, stop and schedule charging remotely - Track your EV battery health while charging 9:41 - Charge history • 3 Year Warranty CE Certification Colour: Dark grey · Wall mount with bracket • Optional: Pedestal mount MW7KW1PH-C - Single Phase - \$1,599 MW22KW3PH-C - Three Phase - \$1,950 MW22KW3PH-C-T - Three Phase Touch Screen - \$2,300 FROM **\$1,599**





AUTEL

AC Wall Box Pedestals PED-SINGLE - Single - \$550 PED-DUAL - Dual - \$580

FROM \$550



AC Wall Box Fascia Plates





EV/HYBRID TOOLS



EV Upgrade Kit

The EV Diagnostics Upgrade Kit includes EVDiag Box and adapters for specific electric vehicles to perform battery pack analysis. The EVDiag Box is compatible with the MaxiSys Ultra, MaxiSys Ultra ADAS, MaxiSys MS919, and MaxiSys MS909 tablets. EVDiag Box connects to MaxiFlash VCI or VCMI.

- Features & Benefits:
- Includes EVDiag Box, Adapters for BMW, Tesla, VW and Breakout Leads Includes Carrying Case
- State of Charge and State of Health analysis for true battery condition • Only Suitable with MS909, MS919 & MaxiSYS ULTRA Models

EVDIAGKIT





EV PPE Safety Kit

For technicians who already have a full tool kit but just need the PPE and safety gear to make the work area safe. **EVC-SAFETY-KIT**





(TransNet)

VDE Pliers Set 3pc 1000V 4932464575

^{\$}169





VDE Insulated Ring End Set 5pc Metric 1000V IS6101







Insulated Socket Sets

Part No.	Description	Price
IS218	1/4" Dr. Metric 18pc	\$299
IS319	3/8" Dr. Metric VDE 19pc	\$459
IS424	1/2" Dr. Metric VDE 24pc	\$599



TOOLS

VDE Insulated Screwdriver Set 7pc 1000V A78017

\$69





Digital Insulation Tester, Hybrid & Electric

Specially designed for testing insulation on high voltage cables. An essential tool for working on hybrid or electric vehicle systems. Circuitry inside the unit is built specifically to safely cope with high voltages and currents found in these types of vehicle.

• Conforms to EN61010 / CAT III (1000V

 Supplied with test leads, batteries and carry case ET2134







Wrench Sets

VDE insulated 1000V

Part No.	Description	Price
HK06B	Long Hex Key 6pc	\$60
AP2502	TORX Long Key 9pc	\$83









MAKING THE EVERYDAY EASY AS.

At NAPA Auto Parts we know time is money. That's why we have added more search options to speed up finding the right part to get your customer back on the road quickly.

Find parts faster

More ways to search for the right part by make, model, and year or by rego. PLUS looking for hard to find parts? Now you can cross reference part attributes with make, model, and year.

Order anytime, anywhere

Order anytime with live inventory meaning you secure the parts you need when ordering via PROLink. What to reorder a part? Use the bar code scanner on the PROLink mobile app to speed up your workshop.

Reduce your admin time

See your price and the RRP quickly to cost a job, view current and old invoices in one place, and review your price to schedule jobs accordingly.



Barcode scanner

Order a new part or stock item by scanning the barcode using the mobile App. Go to the PARTS tab and hit the scan icon. A great time saving feature for high volume or regularly ordered products. **Look for the barcodes in this catalogue**

Scan here to see how easy it is to use:



MORE EASY

SEARCH

OPTIONS

AVAILABLE

Getting started is as easy as calling your rep today on 0800 800 073



Download the app today







Talk to your Rep or Branch Manager today.





PREFERRED SUPPLIER

Credi*Flex*



Finance offer is per unit of equipment and available to approved purchases on equipment of \$3,000 and over by Capricorn and \$5,000 and over by Crediflex.

Whilst all care will be taken in the preparation of published payment figures, the figures cannot be confirmed until a formal approval is in place. Repayment options available from 12 to 60 months.

For full details and Terms & Conditions talk to your Branch Manager or Rep.



Tool Chests & Roller Cabinets

Montezuma brand goes back 30 years, it has never wavered in its commitment to innovation and its passion for helping the working person be the best they can be.

Part No.	Description	Price
Tool Chests		
BKM362404CH	36" 4 Drawer - 930 x 625 x 625mm (WxDxH)	\$1,150
BKM462406CH	46" 6 Drawer - 1,117 x 625 x 635mm (WxDxH)	\$1,350
BKM722410CH	72" 10 Drawer - 1,846 x 625 x 635mm (WxDxH)	\$2,699
Roller Cabinets		
BKM362406TC	36" 6 Drawer - 930 x 630 x 625mm (WxDxH)	\$1,599
BKM462411TC	46" 11 Drawer - 1,170 x 625 x 1,045mm (WxDxH)	\$1,999
BKM722416TC	72" 16 Drawer - 1,846 x 625 x 250mm (WxDxH)	\$3,799





BKM462406CH





BKM722416TC



BKM362404CH

BKM362406TC



BKM462411TC



Montezuma



27" 7 Drawer Roller Cabinet Features:

• 5 standard drawers, 1 double drawer & 1 extra deep drawer Anti slip drawer liner

Specifications:

Dimensions 712 x 611 x 1,064mm (WxDxH) Weight 120kg GF2707BK - Black GF2707BU - Blue GF2707GR - Green GF2707RD - Red





47" Godfather 8 Drawer Top Chest Features:

- 6 Standard drawers & 2 full width drawers
- 2 Electrical access points

Specifications:

Dimensions 1,204 x 611 x 624mm (LxWxH) Weight 130kg GF4708BK - Black GF4708RD - Red GF47080R - Orange GF4708BU - Blue









OOI

AIR TOOLS









3.0kg

Weight



3.7kg

Weight



6.2kg

Weight

STC594



BRAKE SERVICE

Brake Cylinder Hone

Description	Price
3 Leg, 19-64mm	\$38
2 Leg, 15-64mm	\$35
	3 Leg, 19-64mm



Colour Coded Manual Brake Gauge Set 8pc

This brake gauge gives an accurate measurement of the amount of brake lining left without guess work.

Specifications:

2 & 3mm Red Yellow 4, 5 & 6mm 8, 10 & 12mm Green 2101



Brake Bleeder Recharging Tank

Clamp this recharging tank to the master cylinder reservoir, open the tap valve and you can keep the fluid to the correct level whilst bleeding each brake nipple.

Specifications: 1,000mL Capacity **QS2102**





Brake & Accelerator Pedal Jack Trigger controlled unit slides handle to any position on 28.1/2" (720mm) shaft. Thumb lock releases pressure easily. Use as pedal depressor for brake bleeding.

Specifications:

Brake Hose Disconnect Set 6pc

Simply push release tool into connector and pull the hose by hand to separate. For use on most truck and bus brake hose connectors Sizes:

• 6, 8, 10, 12, 15 & 16mm 2040



Lools

Brake Hose Crimp Pliers Positively seals reinforced brake hoses. Round jaws prevent hose damage, adjustable sliding locking ring allows pinch-off pressure to be maintained.

Specifications: Capacity 16mm 200mm (L) Dimensions 2030



LOOLS

Brake Fluid Tester (DOT3 & DOT4) Use to check the quality of brake fluid. 5 LED's indicate the quality and percentage of water in the brake fluid. Suitable for DOT3 and DOT4.





European Truck Disc Brake Caliper Drive Socket

Use to remove and install the disc brake calipers on new European trucks, Volvo etc. Specifications:

Brake Caliper Press Spreader

• Works on twin and quad piston calipers · Works on single and twin piston floating calipers 2059



Disc Brake Piston Cube Rotates pistons back into brake calipers when replacing pads. Unique "cube" design provides five drive pin configurations to fit many applications.

Specifications: Compatible 3/8" Drive tools 2020



Brake Resetting Gauge

Use gauge to set the proper clearance between linings and drum prior to assembly. Inside calipers measure drum diameters and outside calipers transfer measurement to brake shoes. Knurled knob locks tool at the required measurement. **Specifications:**

Range 165-337mm (6.1/2-13.1/4") 2380



Brake Shoe Retaining Spring Tool Removes and replaces dish type washers. The tapered

knurled cup securely grips the retaining washer on both small & large sizes.

Specifications:

TOOLS

Digital Vernier for Disc Brake Calipers150mm

To check wear, thickness and score depth on disc brake rotors. External / depth measurement, mm / inch interchange button, zero setting at any position. MT991



OOLS

Brake Spring Pliers

General purpose brake spring pliers for the removal and replacement of Bendix, Lockheed, Girling and other types of brake springs.

Specifications: Capacity 125mm 355mm (L)

Dimensions 2426



LOOLS

Pressure Brake Bleeder with Adaptors WH505C

^{\$}614





Drum Brake Adjusting Tools

Part No.	Description	Price
2100	13 x 180mm	\$15
2032	Key Style 8 x 16mm	\$16
2033	8 X 130mm	\$20
2034	14 x 190mm	\$24
2028	6 x 125mm	\$25
2031	Japanese Style 8 x 155mm	\$25











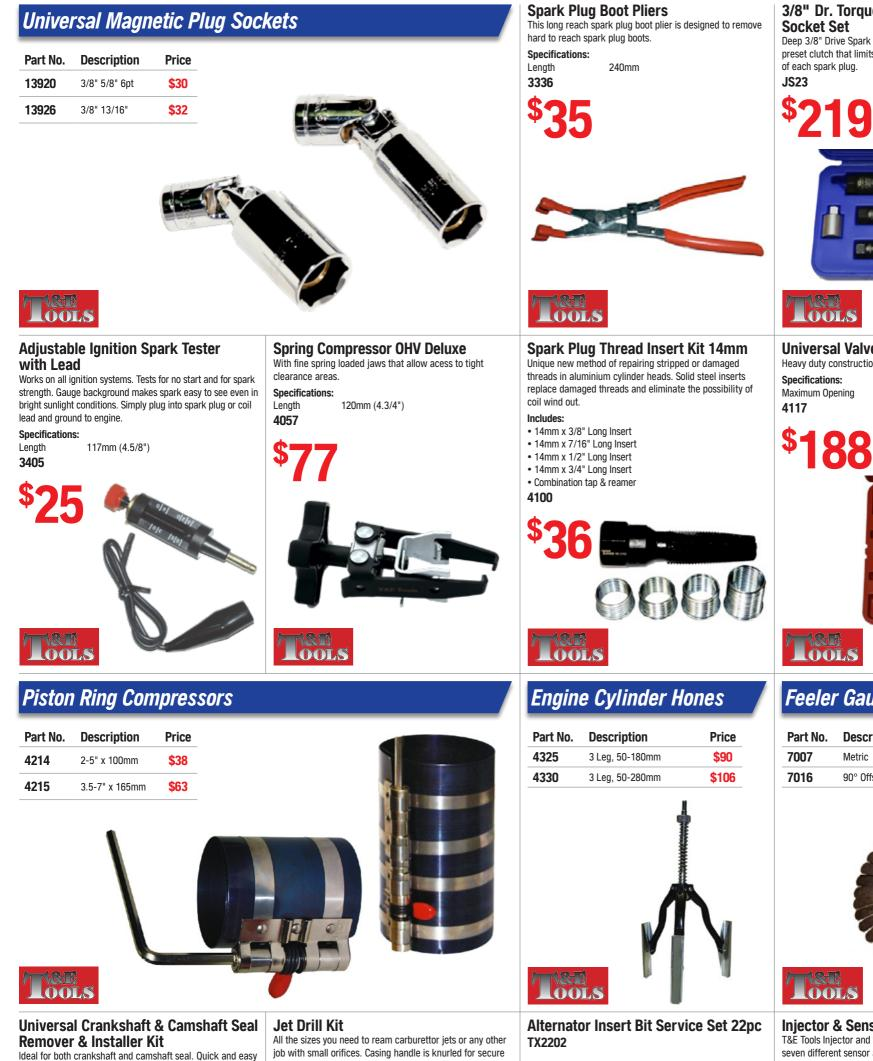




TRAD LOOLS







work for both removal and installation.

holding and has handy pocket clip.



3/8" Dr. Torque Limited Spark Plug

Deep 3/8" Drive Spark Plug Sockets that incorporate a preset clutch that limits the torque for correct tightening



Universal Valve Lifter Heavy duty construction, universal application. 230mm (9")

88



Feeler Gauges

Part No.	Description	Price
7007	Metric	\$32
7016	90° Offset	\$56



Injector & Sensor Switch Socket Set T&E Tools Injector and Sensor Switch Socket Set contains seven different sensor and switch sockets.



Carburetor Leak Detection Tester

Test pop off pressure on carburettor seats by depressing the plunger you can pump to any pressure required up to 30psi (200 kpa). 4431

Professional Compression Tester 5pc

T&E Tools Professional Compression Tester features quick release chuck for attaching fittings. 4435



Twin Gauge Cylinder Leakdown Tester

Allows you to accurately diagnose engine problems such as bad valves, worn rings, cracked cylinder walls and blown gaskets. 4496

^{\$}279



^{\$140}

Universal Petrol & Diesel Engine Compression & Leakage Test Set

This versatile compression and cylinder leakage kit can do both petrol & diesel engines and covers a wide range of modern engines, including Hdi, TDCi and Pumpe Duse. 4464







Coolant Vacuum Purge & Refill Tester

After draining the radiator the tester will evacuate all the air from the system enabling the radiator to be refilled without creating air locks and prevents from the engine overheating.







Professional Vacuum & Fuel Pressure Tester Enlarged graduations for accurate readings. Checks for leaky valves, timing, fuel pump vacuum and pressure, fuel line leakage etc. 4428



Master Radiator Pressure & Vacuum Purge & Refill Kit Comprehensive master kit enables cooling system pressure testing, radiator cap pressure testing and cooling system purge and refill. GT1019D

^{\$}655



Dual Vacuum & Pressure Pump Tester

Superior guality all metal construction vacuum and pressure pump creates and holds a metered vacuum and or pressure for testing and servicing a wide variety of automotive, marine, aircraft and agricultural equipment.

7059

Gasoline Engine Injection Pressure Tester Set

Tests gasoline fuel injection pressure. Set includes pressure gauge, hoses, hook (for hookig gauge under the vehicles hood), a package of extension rubber tubes and clamps with 34 types of fuel valves with various sizes. 4445



Combustion Gas Leakage Test Set

Diagnose cylinder head and gasket leaks by detecting the presence of combustion gases in the cooling system. Universal cone adaptor suitable for most vehicles. Includes 250mL detector fluid. Supplied in storage case. User guide included. 4510



12-24V DC Power-Up Auto Circuit Tester

A self-powered 12-24VDC continuity tester designed to check a variety of circuits and wiring with the power disconnected. Fitted with a color screen that can be illuminated to make it easy to read.



ABS & Conventional Brake Pressure Tester Kit Test for leaks or restrictions in the hydraulic portion of both anti-lock and conventional brake systems. Test the hydraulic pressure available to each wheel assembly 7488



TOOLS





TOOLS

LOOLS









SPECIALTY TRUCK TOOLS



Truck & Tractor Brake Rivetter

Secure riveting jig in vice. Select correct size punch and anvil to suit the brake rivet. You are now able to hold the brake shoe and lining in one hand and fasten the rivet using a hammer in the other hand. Can also be used on older cars with rivetted brake linings. **2600**

^{\$172}



TOOLS

Ball Joint Removers

Part No.	Description	Price
A1165	Light	\$311
A1112	Medium	\$401
A1102	Heavy Duty	\$435



1" Drive Budd Wheel Socket Set 5pc Sizes: • 1.1/2", 33, 35, 38 & 41mm

J9905



LOOLS





\$29

LOOLS

Truck Lug Nut Cap Pliers

Chrome-Plated lug nut caps found on many heavy duty trucks and trailers can be tough to remove, and they are easily damaged if you pry them off or use an ordinary cap remover. This tool avoids those problems. J5047

Universal Pitman Arm Puller

7311

^{\$}148

LOOLS

commercial vehicles.

\$842

TOOLS

Wrench 3,000Nm

J7265

Universal Truck Ball Joint Extractor

The universal Truck Ball-Joint Extractor is supplied with

range and universal application. The extractor works on

three interchangeable forcing forks giving the tool a great

eccentric rods and tie rods on nearly all makes of truck and

The specially shaped drop forged jaws adjust to fit the job correctly. Clamp bolts lock jaws in position to assure positive grip and prevent any slip. Puller will perform many other pulling jobs.

ssure positive mounted on tapered axles and press fit rear brake drums. 9530



Truck 5 Leg Rear Hub Puller

This rugged heavy-duty puller will remove wheel hubs

TOOLS

Truck Brake Clevis Pin Press

The "C" frame press easily removes rusted and corroded air brake push rod clevis pins when servicing truck and trailer brakes. The pin is easily popped out of the most rusted push rod assembly. J5057

\$73



TOOLS

Truck & Tractor Oil Drain Tray 24L Extra large polypropylene oil tray for easy drainage of engine and transmission oils on trucks and tractors. WH083

^{\$}106



Strap Type Truck Filter Wrench

The heavy duty webbing strap can handle any filter up to 12"(300mm) diameter. The support pad helps to grip the filter without crushing it. The more leverage applied the tighter it grips. Use with any 1/2" drive bar.

Truck Transmission Bearing Puller Six sets of split sleeves lock into the circlip groove on transmission bearings and puller tube.

transmission bearings and puller tube. A1120



Tools

Brake Anchor Pin & Bushing Service Set

This rugged forged 'C' frame press easily removes the often rusted truck brake anchor pins. Mechanical screw power does the job quickly with little effort. With this press you can handle truck brake pins up to 1.1/4" (32mm) diameter. **J7248**

⁵197



LOOLS

Truck Radiator Pressure Test Kit

The kit comes with four tapered adaptors that can quickly expand to make the correct seal on truck radiator necks. The range provides coverage for most Japanese, American and European trucks, tractors, farm equipment etc. **RT919F**



Truck Brake Spring Pliers

Part No.	Description	Price
12000		



1" 2 Speed Dr. Labour Saving Gear

This mechanical two speed wrench multiplies the torque

output at a ratio of 3 to 1 on the first speed and 58 to 1 on

the second speed giving the power to undo and tighten the

Heavy Duty Oil Filter Wrench The 1.1/2" (38mm) wide, and 3" (75mm) extra deep tough steel band with unique clamping design will remove the toughest filters without crushing. All sizes 1/2" Square Drive 4280



ALL PRICING EXCLUDES GST, DELIVERY AND INSTALLATION 3

KNIPEX® HAND TOOLS

Auto Adjusting Wire Stripping Pliers 180mm These automatic wire strippers cut and strip cables 0.2-6mm without damaging the wire. 1262180

^{\$121}

KNIPE







CoBolt[®] Robust Compact Bolt Cutters

Part No.	Description	Price
7101200R	200mm	\$113
7101250	250mm	\$132



Crimping Pliers for Cable Ferrules

For crimping wire ferrules according to DIN 46228 parts 1 + 4 from 0.25-16mm². The light and slim design makes handling very comfortable with easy crimping due to optimised transmission ratio. 9771180





Trade Pliers Set 4pc This #1 selling set is a must for every tradesman and includes the most popular pliers used across all industries. Includes:

Circlip Pliers

Part No.	Description	Price
4411J3	Internal Straight - 40-100mm (225mm)	\$53
4411J4	Internal Straight - 85-200mm (320mm)	\$85
4421J31	Internal Bent - 40-100mm (215mm)	\$55
4421J41	Internal Bent - 85-200mm (300mm)	\$90
4611A3	External Straight - 40-100mm (210mm)	\$56
4611A4	External Straight - 85-140mm (320mm)	\$98
4621A31	External Bent - 40-100mm (200mm)	\$62
4621A41	External Bent - 85-140mm (300mm)	\$106



CoBolt® XL Compact Bolt Cutter 250mm For powerful cutting of larger cross-sections as well as very hard materials. 7131250





Ear Clamp Pliers 200mm

Part No.	Description	Price
10981220	Ear Clamp Plier	\$71
10991220	Ear Clamp Plier with side cutter	\$90





Cobra® ES Water Pump Pliers 250mm Features: • Long, narrow jaws • Ideal for service, maintenance and equipment repair, in automotive and general industry 8751250



Hose Clamp Pliers

Part No.	Description	Price
8551250A	Spring Hose Clamp Pliers 250mm	\$166
8551250C	Hose Clamp for Click Clamps 250mm	\$163



Includes:

Straight & Bent Circlip Pliers Set 8pc Our top selling circlip pliers set with the eight most popular models for internal and external circlips.

• 12-25mm Internal Straight Circlip Pliers 140mm





• High Leverage Combination Pliers 200mm

 High Leverage Diagonal Pliers 200mm Long Nose Pliers 200mm Cobra[®] Water Pump Pliers 250mm Tool Roll 002008








- 19-60mm Internal Straight Circlip Pliers 180mm
- 12-25mm Internal Bent Circlip Pliers 130mm
- 19-60mm Internal Bent Circlip Pliers 170mm
- 10-25mm External Straight Circlip Pliers 140mm
- 19-60mm External Straight Circlip Pliers 180mm
- 10-25mm External Bent Circlip Pliers 125mm
- 19-60mm External Bent Circlip Pliers 170mm
- Tool Roll

001958V01

^{\$}416







WERA HAND TOOLS & ACCESSORIES



335/350/355/3 Kraftform Plus Extra-Long

Screwdriver Set 3pc

• 1x Phillips: PH2 x 300mm

• 1x Slotted: 5.5 x 300mm • 1x Pozidriv: PZ2 x 300mm

Wera

Sizes:

05020110001

\$299

Joker Self-Setting Spanners 4pc

• 7-10mm/1/4-3/8", 10-13mm/7/16-1/2", 13-16mm/1/2-5/8", 16-19mm/5/8-3/4"

05347735002

Includes:

Tool Check Plus 39pc

Combination tool consisting of a ratchet, bits, sockets, and holder in a minimum of space. Ideal as a universal companion for a whole host of screwdriving applications. 05056490001



160 i/168 i/6 Screwdriver Set & Rack 6pc

• 162 i PH VDE Phillips Insulated Screwdrivers

168 i VDE Square Drive Insulated Screwdrivers

• 160 i VDE Slotted Insulated Screwdrivers

Includes:

Storage rack

05347777001

\$**6**9

Wera

Quick-Release Chuck

6 Zyklop Speed Ratchet Sets Metric

Part No.	Description	Price
05004016001	8100 SA 1/4" Drive 28pc	\$229
05004046001	8100 SB 3/8" Drive 29pc	\$289



Ratcheting Combination Wrench Set 11pc

- Includes: • 8 x 144mm
- 10 x 159mm • 11 x 165mm
- 12 x 170.7mm
- 13 x 177mm
- 14 x 188mm • 15 x 200mm
- 16 x 212mm
- 17 x 224mm

• 18 x 235mm • 19 x 246mm

05020013001



1/2" Dr. Wheel Impaktor C Socket Set 3pc

- Includes:
- 1x 17 x 85 x 30mm Socket • 1x 19 x 85 x 30mm Socket
- 1x 21 x 85 x 32mm Socket 05004595001



Kraftform Kompakt Turbo i 16pc Imperial 1

Wera

Many users would like to be able to carry out screwdriving processes faster without compromise. With a screwdriver that is precise, allows powerful screwdriving, and is much faster than a conventional screwdriver. 05057485001

^{\$}259



9700 Tool Rebel Roller Cabinet

- Features:
- Exclusive roller cabinet in the Tool Rebel design
- Extremely robust thanks to a double-walled design
- 7 Drawers (5 flat, 2 high)

Extensive 73-piece tool set in the compact Wera 2Go, 2 tool container, for electricians in mobile operations 05134025001

Electricians Tool Set 73pc

Wera

screwdriving. Variable torque setting option with highest precision. 05074702001



Adjustable Torque Screwdriver with Rapidaptor

Wera torque screwdriver. Kraftform pistol handle for particularly high torque

transfer, multi-component for high working speeds and particularly ergonomic

Click-Torque Wrenches

Part No.	Description





Price

2 Flat drawers are equipped with foam inserts and too (e.g. with Zyklop Speed ratchet and accessories, Joker spanners, Kraftform screwdrivers, L-keys)

Specifications:

Flat Drawers **High Drawers**

522 x 81 x 398mm (WxHxD) 522 x 166 x 398mm (WxHxD)

Includes:

• 05150121001 - Foam Insert Socket & Accessory Set

• 05150101001 - Foam Insert Screwdriver Set

05150121001 - Foam Insert Joker Spanner Set

• 05150140001 - Foam Insert L-Key Set

05150130001















Super Hollow Punch Sets

Part No.	Description	Price
6429	6-25mm, 10pc	\$95
6430	5-35mm, 14pc	\$143



TOOLS

Dead Blow Hammers

	Part No.	Description	Price
7043 1,050g (36oz) \$63	7042	520g (18oz)	\$39
	7043	1,050g (36oz)	\$63



Tools

Number and Letter Punch Sets 36pc

Part No.	Description	Price
8881A	3/16" 5mm	\$75
8882A	1/4" 6mm	\$80
8883A	5/16" 8mm	\$155
8884A	3/8" 10mm	\$179



LOOLS

Cold Chisel Sets

Part No.	Description	Price
8350	Cold Chisel Forged Molybdenum set 4pc	\$93
8379	Long 12" Cold Chisel Set 5pc	\$85
8412	Chisel/Punch Set 12pc	\$72

Punch and Chisel Holder

Firmly grips any tool shank up to 1" hex or 1.1/8" round. Makes control of punch or chisel easy. **5910**





\$21

Ball Pein Hammers

Part No.	Description	Price
7051	8oz	\$28
7053	16oz	\$37
7055	24oz	\$41
7056	32oz	\$44
7061	40oz	\$58



Tools

Brass Punch

Part No.	Description	Price
8935	Brass Taper Drift Punch 10mm	\$45
8936	Brass Drift Set 2pc	\$115
J2605	Brass Pin Punch Set 5pc	\$78





Punch Sets

Part No.	Description	Price
8244	Pin Punch Set 4pc	\$44
8294	Long Taper Punch Set 4pc	\$93





Vutemetic Contro Dunch



Automatic Centre Punch

No hammering required just simply adjust tension screw to desired pressure, apply hand force and "pop" it's done.

8018



TOOLS







T&E HAND TOOLS

Stubby Combination Wrench Sets

Part No.	Description	Price
13110S	Metric 12pc	\$148
13009S	SAE 9pc	\$90





OOLS

Quad-Box Ratchet Wrench Sets

Part No.	Description	Price
13992	12 Sizes in 3, Metric 5-19mm	\$123
13994	8 Sizes in 2, SAE	\$83





Adjustable "C" & Pin Wrench Set 6pc 5459







Crowsfoot Wrench Sets

Part No. Description

Price

HPG6

TOOLS

Euro Combination Wrench Set Metric 26pc Sizes:

• 6, 7, 8, 9, 10, 11, 12, 13, 14, 15, 16, 17, 18, 19, 20, 21, 22, 23, 24, 25, 26, 27, 28, 29, 30 & 32mm 71026







Wrench Set 6pc Particularly useful for getting into hard to reach deep

recessed areas where limited clearance doesn't allow the use of a socket set. Comes in a very practical EVA foam tray to keep the tools organised in your tool chest/cabinet. Sizes: • 8 x 9, 10 x 11, 12 x 13, 14 x 15, 16 x 17 & 18 x 19mm

Gear Ratchet Wrench Flex Head Set SAE 12pc

Sizes: • 5/16, 11/32, 3/8, 7/16, 1/2, 9/16, 5/8, 11/16, 3/4, 13/16, 7/8, 15/16 & 1"



Gear Ratchet Wrench Double Ring Set Metric 6pc Sizes:

• 8 x 9, 10 x 11, 12 x 13, 14 x 15, 16 x 18 & 17 x 19mm 14106



Flare Nut Crowsfoot Wrench Sets

Part No.	Description	Price
93919	Metric 19pc	\$197
93916	SAE 16pc	\$164





Hi-Performance Long Ring Wrench Set 6pc

Extra long hi-performance flat double ended ring wrenches -Full mirror chrome finish and forged from 6140 alloy steel. Sizes:

Flex-Head Gear Ratchet Wrench Set Metric 16pc

Sizes: • 10, 11, 12, 13, 14, 15, 16, 17, 18, 19, 21, 22, 24, 27, 30 & 32mm

13997A



Flare Nut Wrench Set in EVA Form **Metric 6pc**

LOOLS

Sizes: • 8 x 10, 9 x 11, 12 x 14, 13 x 15, 16 x 18 & 17 x 19mm 5068





Half Moon Wrench Set 6pc

Designed to reach the hard to get at distributor, carburettor, manifold and air conditioning mounting bolts. Supplied in plastic display tray. Sizes:

BCF55M	Open-End, Metric 15pc	\$123
BCF55	Open-End, SAE 11pc	\$123







• 10 x 11, 12 x 14, 13 x 15, 16 x 18, 17 x 19 & 22 x 24mm HPR6



• 6 x 9, 10 x 11, 14 x 12, 13 x 15, 17 x 19 & 16 x 18mm M5800





T&E HAND TOOLS

21533

Super Fine Master Ratchet Set 3pc

manufactured from Chrome Vanadium.

Extra fine ratchet action with 108 teeth, 3.3 degrees swing allowing faster work

in the most confined of spaces. Sealed head with Forward and Reverse drive and



Super Fine Stubby Ratchet Set 3pc

Extra fine ratchet action with 108 gear teeth ratchet swing arc of 3.3 degrees allowing faster work in the most confined of spaces. Sealed head with Forward and Reverse drive and manufactured from Chrome Vanadium. 21531

^{\$118}



OOLS

Super Fine Extra Long Ratchet Set 3pc in EVA Tray Extra long ratchets are designed for better access into deep recessed areas. Includes:

• 1/4, 3/8 & 1/2" Drive Ratchets in EVA tray 21534





Super Fine Flex-Head Ratchet Set 3pc

Extra fine ratchet action with 108 teeth, 3.3° swing allowing faster work in the most confined of spaces. Sealed head with Forward and Reverse drive and manufactured from Chrome Vanadium. 21532

^{\$}161





Flex-Head Long Handle Ratchet Set 3pc Includes: • 1x 1/4" Dr. Flex-Head Long Handle Ratchet

• 1x 3/8" Dr. Flex-Head Long Handle Ratchet • 1x 1/2" Dr. Flex-Head Long Handle Ratchet 21535





^{\$150}





Chrome Adaptor Set 6pc Sizes: • 1/4, 3/8, 1/2 & 3/4" 22345









1/2" Dr. 72T Adjustable **Handle Ratchet** Features: Extendable length from 305-445mm • Quick release 24695



1/2" Dr. Ribe Socket Set 8pc Sizes: • M5, M6, M7, M8, M10, M12, M14 & M16 5080



Extendable Rachet Features:

 Extendable length from 345-495mm 24698



1/2" Dr. Tamper-Torx Socket Set 7pc Sizes: • T30, T40, T45, T50, T55, T60 & T70



Extra Long Hinge Bars

Part No.	Description	Price
28FH	1/2" Drive, 765mm	\$93
34FH	3/4" Drive, 1,020mm	\$164
35FH	1" Drive, 1,020mm	\$197
		•



1/2" Dr. In-Hex Socket Sets

SAE - 1/8, 5/32, 3/16, 7/32, 1/4,

Long series made from chrome alloy steel with S2 steel In-hex bits.

5/16, 3/8, 7/16, 1/2"

Part No. Description

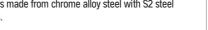
94108

SAE & Metric Socket Sets

Part No.	Description	Price
92674	73pc, 1/4" Drive	\$165
93748	56pc, 3/8" Drive	\$213
94639	36pc, 1/2" Drive	\$264







Price

\$106





























3/8" Dr. Torx-r Impact Socket Sets 7pc

Sizes: • T20, T25, T27, T30, T40, T45 & T50 98801

^{\$106}



Impact Socket Adaptors & Universal Joint Set 11pc

Includes: • 1/4"Drive Female x 3/8"Drive Male Impact Adaptor

- 3/8"Drive Female x 1/4"Drive Male Impact Adaptor
- 3/8"Drive Female x 1/2"Drive Male Impact Adaptor
- 1/2"Drive Female x 3/8"Drive Male Impact Adaptor
- 1/2"Drive Female x 3/4"Drive Male Impact Adaptor
- 3/4"Drive Female x 1/2"Drive Male Impact Adaptor • 3/4"Drive Female x 1"Drive Male Impact Adaptor
- 1"Drive Female x 3/4"Drive Male Impact Adaptor
- 1/4"Drive Impact Universal Joint
- 3/8"Drive Impact Universal Joint
- 1/2"Drive Impact Universal Joint

76348

152 Φ



OOLS

3/4" Dr. In-Hex Impact Socket Sets

Part No.	Description	Price
98708	6pc SAE - Sizes: 5/8, 3/4, 13/16, 7/8, 15/16 & 1"	\$230
98706	6pc Metric - Sizes: 14, 17, 19, 22, 24 & 27mm	\$230





3/8" Dr. 6 Point Deep Impact Socket Set 13pc Sizes: • 8, 9, 10, 11, 12, 13, 14, 15, 16, 17, 18, 19 & 21mm 98313L



N&E LOOLS

TOOLS 3/4" Drive Torx-r Impact Socket Set 4pc Sizes: • T70, T80, T90, T100 98804





TOOLS

1/2" Dr. Impact Socket Sets 14pc

ice
23
26

In-Hex Impact Socket Sets 9pc

Part No.	Description	Price
94909M	Metric - Sizes: 4, 5, 6, 7, 8, 9, 10, 12 & 14mm	\$123
94909	SAE - Sizes: 3/16, 7/32, 1/4, 5/16, 3/8, 7/16, 1/2, 9/16 & 5/8"	\$140





1/4", 3/8", 1/2" Dr. Impact Extension Bar Set 9pc Made of chrome molybdenum steel. IE2349

\$67



€NIUS® <u>700LS</u>

3/4" Dr. Impact Socket Sets

Part No.	Description	Price
98515LA	Metric, Deep, 15pc, 19-50mm	\$630
98521A	Metric, Standard, 21pc, 19-60mm	\$712
97538	Female Torx, Deep, 5pc	\$230



















BATTERY CHARGERS & STARTERS



12V 5.0A Smart Charger

The GX Series Advanced Battery Chargers are designed for use with all types of 12V batteries. Compatible with WET, AGM, EFB, VRLA as well as 12.8V LiFePO4 Lithium batteries.







12/24V 15.0A Smart Charger

The GX Series Advanced Battery Chargers are designed for use with all types of 12V batteries. Compatible with WET, AGM, EFB, VRLA as well as 12.8V LiFePO4 Lithium batteries. GX15







12V Lithium PowerPack/Jump Starter 500PA

An emergency backup power source to start a dead battery on a domestic vehicle. Keep in your glove box so it's always there when you may need it. Ideal for the car or for home as a power bank to charge and run mobile phones, laptops and other USB devices. **X7**







How do Capacitor Boosters work?

The booster is equipped with so-called ultracapacitators, also known as capacitors. This system requires no maintenance and is charged by the residual voltage of the vehicle battery. The big advantage of this type of starter booster is that it has no battery, charging can be done by connecting the booster to the battery terminals of a running vehicle. It is therefore advisable to charge the booster on the battery of the vehicle after each use, so the booster is immediately ready for the next job. The charging time is on average 8 to 40 seconds, depending on the type of vehicle. Charging on mains voltage is also possible, the charging time differs per model and averages 3 to 8 hours. The booster always remains operational. Even after years of storage, it is ready to start after a short charging cycle.

The powerful start booster is very resistant and therefore suitable for all professional interventions and repairs. In addition, the booster does not lose power at extreme temperatures, the booster is protected against short circuit and polarity reversal, the booster is protected from peak points and the electronics of the vehicle are protected. The weight has been reduced to a maximum, which is why the booster can also be used as a portable energy source. Furthermore, the booster starts both petrol and diesel engines and the device checks the capacity of the vehicles alternator.

Part No.	Description	Price
C181200	12V Ultra Capacitor Start Booster	
C1624V	24V PROCAP Truck Start Booster 6,000PA	\$1,903
C21224V	12/24V PROCAP Truck Start Booster Trolley 9,000PA	\$2,403
C2TR1224V	12/24V PROCAP Heavy Duty Truck Start Booster Trolley 9,500PA	\$2,735

12V 10.0A Smart Charger

The GX Series Advanced Battery Chargers are designed for use with all types of 12V batteries. Compatible with WET, AGM, EFB, VRLA as well as 12.8V LiFePO4 Lithium batteries. GX10







12/24V Lithium PowerPack/Jump Starter 1,200PA

This smart booster is sure to come in handy if you have a flat battery in your car, boat, motorcycle/ATV or farm machinery. The smart booster charges tablets, smartphones and other USB devices and has a 12V output suitable for cooling boxes and other 12V small appliances. It is also a powerful torch with hazard lights and SOS function. **X11**

^{\$}724



12/24V Battery Tester and Electrical System Tester

Test battery charge/health for all 12V auto batteries and alternator/crank systems for 12/24V batteries, including new stop start batteries. Print test results using the built in printer. **T13**







ALL PRICING EXCLUDES GST, DELIVERY AND INSTALLATION 4













VEHICLE LIFTING





Hydraulic Vehicle Positioning Jack

Specifications: Capacity Stroke Working Range HJ5201

1,500lb 280mm 340-620mm





andijack

20T Air/Hydraulic Shop Press

Specifications: 20T Capacity Minimum Height 35mm Maximum Height 912mm HJ0809CEA







75T Air/Hydraulic Shop Press Features: · Press bed raised & lowered by hand winch.

- lockable in any position
- · Air over hydraulic with foot pedal operation



1100lbs Mini Motorcycle Lift **Specifications:** 1,100lb Capacity Minimum Height 90mm Maximum Height 405mm Weight 14kg HJ1009

\$173 andijack®

30T Air/Hydraulic Shop Press Specifications: Capacity 30T Minimum Height 151mm Maximum Height 1,031mm

HJ0808CEA 1,735



100T Electric Shop Press

Features:

andijack*

- · Ram can be moved left or right · Press bed raised & lowered by hand winch,
- lockable in any position



3 Tonne Trolley Jack - Professional Features: · Dual acting piston pumps for quick lifting Super Low Profile Design **Specifications:**

Capacity 3 Tonne Minimum Height 75mm Maximum Height 425mm 685mm Length **HJ5610PA**



50T Air/Hydraulic Shop Press Features:

- · Press bed raised & lowered by hand winch,
- lockable in any position · Air over hydraulic with foot pedal operation

Specifications:

Capacity Working Range Ram Stroke Bed Width Weight

50T 67-1,047mm 200mm 730mm 345kg HJ0811CE

\$3,699



andijack®

150T Electric Shop Press

- Features:
- · Ram can be moved left or right
- · Press bed raised & lowered by hand winch,
- lockable in any position





WORKSHOP TOOLS

Features:



Workshop Floor Fan 3 Speed 500mm

Features: · Chrome finish industrial alloy blades

Specifications:

230V/50Hz Power Motor 180W Cable Length 2.5m Air Displacement 142m³/min Fan Speed 1,350rpm Sound Level 70 d(D)A FES50X

179



Workshop Pedestal Fan 3 Speed 750mm Features:

• Chrome finish industrial alloy blades · Adjustable head and pole height **Specifications:**

230V/50Hz Power 280W Motor Cable Length 2.5m Air Displacement 290cu m/min Fan Speed 1,350rpm Sound Level 86 d(D)A

FS75

AUTO STAR

Power Motor FB75

Specifications: 230V/50Hz 280W Cable Length 1.5m 290cu m/min Air Displacement Fan Speed 1,350rpm Sound Level 86 d(D)A

AUTO STAR

Chrome finish industrial alloy blades

Workshop Wall Mounted Fan 3 Speed 750mm



AUTOSTAR

6" Bench Grinder and Sander with Work Light 250W

• The 2-in-1 250W bench grinder and sander has everything you

- need for sanding, grinding and sharpening
- Inbuilt work light
- Transparent, re positionable eye shields
- 150 x 25mm grinding wheel
- 50 x 686mm sanding belt

HBGL650A





AUTOSTAR

Bench Grinder 10" 900W

· Reliable and silent induction motor

- · Accepts both wire wheel and grinding wheel
- · Equipped with adjustable work rest and safety glass • For the professionals and DIYers
- With cast iron motor housing and iron base Left: Coarse #36; Right: Fine #60 grinding wheels

RBG250I





AUTOSTAR

Bench Drill Presses

750W

Specifications: Maximum Drilling Diameter Motor Power Spindle Travel Class of Speed Speed 50/60Hz





16mm

750W

85mm

16

550W **Specifications:**

Maximum Drilling Diameter Motor Power Speed 50/60Hz Spindle Taper Table Size Height Net Weight **RDM2801FN**



1500W **Specifications:** Maximum Drilling Diameter Motor Power Speed 50/60Hz Spindle Taper Table Size Height Net Weight **RDM2811FN**



AUTOSTAR

Bench Grinder with Flexible Shaft, 75mm

- Perfect for deburring, grinding, and polishing small parts (wood, plastic, glass, brass, copper, jewellery etc)
- · Eye safety Shield provides good protection during working
- Compact Design and easy to carry • Comes with Ø75mm (80G) Grinding Wheel & a Ø75mm Polishing Wheel
- · Flexible Shaft with Collet
- TDS75B

AUTOSTAR






32mm 1500W 150-2,450/180-2,940rpm MT4

360 x 360mm



16mm 550W MT2 290 x 290mm





• Left: Coarse #36; Right: Fine #60 grinding wheels

· Accepts both wire wheel and grinding wheel · Equipped with adjustable work rest and safety glass

Bench Grinder 8" 750W

• Reliable and silent induction motor

· For the professionals and DIYers

TDS-200H

\$300

· With cast iron motor housing and iron base

ALL PRICING EXCLUDES GST, DELIVERY AND INSTALLATION







SP10111	Roe Quad Drive, 15° Offset, Metric, 11pc	\$279
SP10212	Roe Quad Drive, 0° Offset, Metric, 12pc	\$239
SP10262	Roe Quad Drive, 0° Offset, SAE, 12pc	\$299





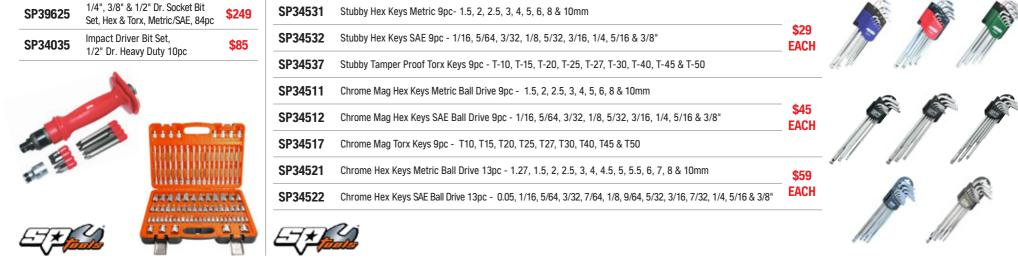


		3/8" Dr. Impact Twist Socket	
1/2" Dr. Impact Socket Sets	1/2" Dr. Impact Socket Sets	Set 12pc	3/4" Dr. Impact Socket Sets
Part No. Description Price	Part No. Description Price	Sizes: • 8, 10, 11, 12, 13, 14, 15, 16, 17, 18 & 19mm	Part No. Description Price
SP20322 Metric, 40pc \$349	SP20320 Deep, Metric, 15pc \$189	SP31260	SP20410 Metric, 8pc - 24-46mm \$229
SP20327 SAE, 34pc \$329	SP20325 Deep, SAE, 14pc \$189	\$150	SP20415 SAE, 8pc - 1-1.1/2" \$229
			SP20420 Deep, Metric, 8pc \$299
			SP20425 Deep, SAE, 8pc \$299
ET * Frank	ET * CO	ET * Frank	ET * Frank
Impact Socket Rail Sets	Impact Socket Rail Sets	1/2" Dr. Impact Socket Rail Set Wheel Nut Metric 5pc Sizes:	1/2" Dr. Angular Torque Gauge SP35360
Part No. Description Price	Part No. Description Price	• 14, 17, 19, 21 & 22mm	\$ 7 5
SP20250 3/8" Dr. Metric, 10pc \$59	SP20350 1/2" Dr. Metric, 11pc \$99	SP20390	-33
SP20255 3/8" Dr. Stubby, Metric, 10pc \$69	SP20351 1/2" Dr. SAE, 11pc \$99	\$69	
			200°
ET * parts	ET * Com	ETAPAR	ET * parte
Torque Wrenches - Microme	ter	Torque Wrenches - Digital	Professional Bit Set 37pc SP39610
Part No. Description Price		Part No. Description Price	\$00
SP35152 1/4" Dr. 323mm 5-25Nm \$169	9	SP35155 Stubby, 1/4" Dr. 216mm 1-20Nm \$509	. 22
SP35252 3/8" Dr. 400mm 20-100Nm \$199	N.	SP35255 Stubby, 3/8" Dr. 290mm 4.2-85Nm \$549	
SP35352 1/2" Dr. 517mm 40-200Nm \$209		SP35355 1/2" Dr. 530mm 10-200Nm \$619 SP35356 1/2" Dr. 650mm 17-340Nm \$629	
SP35353 1/2" Dr. 517mm 60-340Nm \$229		(Cir	****** 🛊 👔 aaaag
SP35463 3/4" Dr. 918mm 110-550Nm \$849		Con and a second	
SP35473 3/4" Dr. 1,210mm 150-750Nm \$949			0000 1 2 000C
ET * Frank			ET * Frank
Bit Sets	Key Sets		
Part No. Description Price	Part No. Description		Price

Part No. Description Price

Description Part No.

Price





Mechanic Creepers

Description

CAN OBDII/EOBD/JOBD

Scanner Code Reader

turns off check engine light

• Reads and clears generic and manufacturer

specific diagnostic trouble codes (DTC's) and

Wider vehicle coverage with CAN protocol support

Features:

SP61155

Size: 540 x 1,030mm (WxL)

Size: 440 x 1,030mm (WxL)

Part No.

SPR-48

SPR-44

Heavy duty steel frame, 6 heavy duty wheels, padded body & head rest.

Price

\$149

\$119

Workshop Mobile Seats & Stools

Part No. Description Price **SPR-50** Workshop Seat Heavy Duty \$179 SPR-55 Stool with Storage Pneumatic \$159

Self-Igniting Professional Gas Soldering Torch Kit Features:

- · Cordless butane gas soldering iron with interchangeable tips Ideal for various applications in automotive repairs, electrical/electronic circuit repair, light gauge welding,
- brazing and jewellery industries. • Refillable butane gas soldering iron

SP32290



Wire Cutter & Stripper

• Strips and cuts cable or wire 10, 12, 14, 16, 18 & 22 AWG



Diesel Compression Tester Set Deluxe Features:

- Suits direct & indirect diesel injected cars
- · Flexible hose (355mm) gives access to restricted plug
- & injector ports

Infrared Laser Guided Thermometer Features:

- Dual laser technology (twin dots)
- Rapid detection function
- · Automatic data hold
- SP62020

\$**7**29



Ratchet Crimper 0.5 - 6mm Features:

· 220mm hand ratchet crimper for pre-insulated terminals • Quick release action SP32286



Diesel Injector Seat Cleaner Set 7pc Features:

- Five diesel injector seat cleaners, centering pilot and t-handle · Used to clean/de-carbonise injector seats
- SP66084

Features: • rpm range 2.5-99,999 · Non contact measurement of rpm

Laser Actuated Tachometer

- Memory function
- 50-2,000mm range with reflective tape
- SP62030





Brake Pipe Bending Tool

Provides two size bend options for accurate and safe shaping of automotive brake pipes, up to 5mm in diameter. SP63012

Features: · Easy reading 2-5" gauge features colour coated quadruple calibrations • 13" durable rubber hose with 14/18mm adapter

Petrol Compression Tester Kit

Video Borescope 6mm Camera

High visibility and 10° adjustable LED lighting

• In-line swivel joint, eliminating awkward twisting

• 2-way loading: Bulk or 450cc grease cartridge

· Supports audio and video recording

• 1m long flexible, waterproof gooseneck imager head that

easily performs visual inspections in hard to reach areas

Features:

SP70935

Grease Gun

Features:

• Air inlet: 1/4"

SP65108

• 3.2" colour TFT LCD screen

Features: · 20" flexible hose with heavy duty quick release coupler

• ISO 5.5, 4.0, 2.5, 1.5, 1.0, 0.75mm SP32272



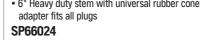












\$89

EZ *** F**

 Dual scale 80mm gauge 0-1000 psi and 0-70 Ba SP66038













SHOCKWAVE[™] PACKOUT[™] Impact Driver Bit Set 100pc

The MILWAUKEE[®] SHOCKWAVE™ Impact Duty driver bits are engineered to be the most durable, best fitting driver bits on the market. The optimised Shockzone geometry is unique for each tip type to provide up to 30x longer life and absorb 3x more torque vs. other impact bits.

48324050 ^{\$133} 4932464240

SHOCKWAVE™ Mini Bit Set 32pc

The MILWAUKEE[®] SHOCKWAVE[™] Impact Duty driver bits are engineered to be the most durable, best fitting driver bits on the market. The optimised Shockzone geometry is unique for each tip type to provide up to 30x longer life and absorb 3x more torque vs. other impact bits.

4932464240



SHOCKWAVE[™] Comprehensive Drill and Dr. Set 86pc Features a range of bits designed which specifically cateer towards the ANZ market. Each impact drill and driver bit features a Wear Guard Tip™ that delivers

increased wear resistance which protects the fit over the life of the bit. 48325105





3/8" Dr. Spark Plug Sockets

The MILWAUKEE® range of 6-point Spark Plug Sockets has been designed from the ground up to be part of the most versatile spark plug socket family. The

SHOCKWAVE™ Power Bit Security Torx 50mm (2") Set 8pc

Our SHOCKWAVE™ Impact Driver Bits are engineered to be the most durable, best fitting driver bits from MILWAUKEE®. The WEAR GUARD TIP[™] delivers increased wear resistance which protects your impact bit's fit over the life of the bit. 48324689



SHOCKWAVE™ Impact Dr. Set 50pc MILWAUKEE[®] SHOCKWAVE IMPACT DUTY™ Driver Bits are engineered for extreme durability and up to 50x Life. Made from proprietary steel and heat treated to control hardness, the Shockwave Impact Duty Driver Bits feature an innovatively designed geometric shock absorption zone to extend life 48324024



SHOCKWAVE[™] RED HELIX[™] Titanium Bit Kit 19pc Sizes:

• 2, 2.5, 3, 3, 3.5, 4, 4, 4.5, 5, 5.5, 6, 6.5, 7, 7.5, 8, 8.5, 9, 9.5 & 10mm 48894860



3/8" Dr. Magnetic Spark Plug Sockets

Stamped sizes for better visibility, precision control - knurled socket, rare earth magnets- easy installation & removal of Spark Plugs and secure rubber retainer.

SHOCKWAVE[™] Red Helix Titanium **Drill Bit Rivet Set 8pc**

MILWAUKEE[®] SHOCKWAVE[™] Impact Duty Titanium Drill Bits with RED HELIX are engineered for impacts and drills. Designed with a Variable Helix with an aggressive 35° Helix Angle which ends at 15°, the Impact Duty Titanium Drill bits with RED HELIX provide Rapid Chip Removal to limit heat buildup to stay sharper longer.




9pc Snap Ring Pliers Set

Features an all-metal dial that quickly switches between internal and external modes. The all-metal dial is more durable than competitors. The anti-slip dial makes it easier to convert the pliers when working with both internal and external snap rings



^{\$}757



NEW!

SHOCKWAVE IMPACT DUTY[™] 1/2" Dr. **3pc Lug Nut Wheel Socket Set**

Lug Nut Wheel Sockets feature a durable, non-marring sleeve to protect rims during tire changes. ARMOR-GUARD ${}^{\rm TM}$ Sleeve is made with premium, durable plastic to withstand regular wheel installation and removals.

Includes: • Sizes: 17, 19 & 21mm 49667830



2pc Long Reach Hose Grip Pliers Set

The 13" Long Reach Pliers Set provides the best access and maximum gripping force*. The MILWAUKEE® Long Reach Pliers set includes 1x Straight Nose Plier and 1x 45° Nose Plier. 48226542





RED HELIX™ Cobalt Drill Bit Kit 25pc

Sizes: • 1, 1.5, 2, 2.5, 3, 3.5, 4, 4.5, 5, 5.5, 6, 6.5, 7, 7.5, 8, 8.5, 9, 9.5, 10, 10.5, 11, 11.5, 12, 12.5 & 13mm 48892531

^{\$267}




3/8" Dr. Spark Plug Sockets

Stamped sizes for better visibility, precision control knurled socket and secure rubber retainer

chrome spark plug sockets are made with knurling to give you extra precise control and grip in specific applications.

Part No.	Description	Price		10 10 10 10 10 10 10 10 10 10 10 10 10 1
48229550	3/8" Dr. 9/16"	\$11		and the second
48229551	3/8" Dr. 5/8"	\$11	a la ser	57
48229553	3/8" Dr. 13/16"	\$18		
			18	4.5.4**
Milwaukee				









ALL PRICING EXCLUDES GST, DELIVERY AND INSTALLATION



MILWAUKEE® HAND TOOLS

Mini Flush Cutters

Milwaukee® Mini Flush Cutters produce consistent, precise cuts through thin wires and cable ties. The spring-loaded cutter design helps to reduce fatigue while using the tool. The slim profile allows you to access tight spaces better. 48226105



14-IN-1 Ratcheting Multi-Bit Screwdriver

The Milwaukee® 14-in-1 Ratcheting Multi-Bit Screwdriver is a very versatile multi-bit screwdriver. This multi-bit driver features easy-access in-handle storage which keeps bits organized, allowing you to quickly change bit sizes and types. The durable, all-metal ratchet allows for higher torque and faster driving. The chrome-plated bit holder provides rust protection and reduces wear from elements on the jobsite. The Milwaukee® 14-in-1 Ratcheting Multi-Bit Screwdriver is backed by Milwaukee's Limited Lifetime Warranty

48222903





4-IN-1 Precision Multi-Bit Screwdriver

Our Milwaukee® 4-in-1 Precision Multi-Bit screwdriver is more versatile and has better control for driving and precise tuning. This multi-bit driver features a 360-degree rotating back cap which offers greater control for speed and precision on the jobsite. It also has a comfortable, non-slip grip for maximum control. The two double-sided bits are stored neatly in the removable shank for quicker bit switches. The chrome-plated bit holder provides rust protection and reduces wear from elements on the jobsite. Our Milwaukee® 4-in-1 Multi-Bit Screwdriver is backed by our Limited Lifetime Warranty. 48222930





Steel Ball Peen Hammers

Features:

- SHOCKSHIELD[™] grip reduced peak vibration
- · Smooth face striking chisels and punches I-Beam handle
- Precision balanced
- · Ball peen face -shaping metal

Part No.	Description	Price
48229130	16oz	\$56
48229131	24oz	\$62



Part No.	Description	Price
48227171	Steel Offset Hex 66mm Jaw Capacity	\$60
48227215	Aluminium with POWERLENGTH™ Handle 14"	\$110
Miluraukee Noting for Heavy Dure		MILWAD

8-IN-1 Ratcheting Compact Multi-Bit Screwdriver

The Milwaukee® 8-in-1 Compact Ratcheting Multi-Bit Screwdriver is a very versatile multi-bit screwdriver. This multi-bit driver features easy-access in-handle storage, which keeps bits organized and allows you to quickly change bit sizes and types. The durable, all-metal ratchet allows for higher torque and faster driving. This multi-bit also driver has a removable bit holder so the bit can go directly into the handle in the tightest of spaces. The chrome-plated bit holder provides rust protection and reduces wear from elements on the jobsite. The Milwaukee® 8-in-1 Ratcheting Compact Multi-Bit Screwdriver is backed by Milwaukee's Limited Lifetime Warranty.





Dead Blow Hammers

Features:

- · Steel reinforced handle
- · Precision balanced
- · Durable grip resistant to peeling when exposed to solvents
- Overmold grip greater comfort and grip David N.a Desculution Dulas

Part No.	Description	Price
48229150	28oz	\$56
48229151	48oz	\$84



Dead Blow Ball Peen Hammers

Features:

- · Smooth face striking chisels and punches
- · Steel reinforced handle
- Precision balanced
- · Durable grip resistant to peeling when exposed to solvents

\$98

Part No. Description Price







15pc Ratcheting Combination Wrench Set Metric Includes:

 Sizes: 8-22mm (1mm increments) 48229516







Double End Flare Nut Sets

The Milwaukee® Double End Flare Nut Wrench Set offers easy identification with ink-filled size labels for quick distinction between SAE and metric wrenches. Our slim profile open ends provide better access to hard-to-reach line nuts and hex bolt heads. The Comfortable I-Beam Handle Design allows superior user comfort, even while applying high torque.

Part No.	Description	Price
48229470	SAE - 5pc	\$85
48229471	Metric - 6pc	\$90







MILWAUKEE® TOOLS



High Performance Polarised Safety Glasses

The safety glasses feature a removable gasket that protects your eyes against debris. For added protection, the protective eye wear features anti-fog lenses so the lenses will stay clear and unobstructed on any jobsite. 48732945







Pry Bar 4pc Set

The MILWAUKEE® Pry Bar Set features an I-Beam Design for up to 40% More Prying Strength. The All-Metal Core and Hammer-Ready Strike Cap increase leverage and durability. Each pry bar has a Comfort Tri-Lobe Handle, as well as a Chrome Finish for superior corrosion resistance. The 4pc Pry Bar Set comes in an Easy-Access Tray for a long-term storage solution.

48229214



3/8" Dr. Ratchet & Socket Set 56pc, SAE & Metric Features:

- FOUR FLAT[™] Sides on socket deter rolling
- FOUR FLAT™ Sides feature wrench-ready design
- 90T design with 4 degrees of arc swing for tight spaces
- · Removable inner tray specifically designed to be integrated
- into steel storage units
- · Slim profile head with flush direction lever • Stamped Socket Sizes Portable Carrying Case





1/2" Dr. Socket Set 47pc SAE & Metric Features:

• FOUR FLAT[™] Sides Feature wrench-ready design · Removable inner tray specifically designed for steel storage Stamped socket sizes

Performance Clear Safety Glasses

Our Performance Safety Glasses are designed with Anti-Fog & Anti-Scratch lenses. The protective eye wear features fog-free lenses so the lenses will stay clear and unobstructed on any jobsite. 48732920





1/4" Dr. Ratchet & Socket Set 50pc SAE & Metric Includes:

- 1/4" Dr. Standard Sockets 6pt Metric: 5.5, 6, 7, 8, 9, 10, 11, 12, 13, 14, 15mm
- 1/4" Dr. Deep Sockets 6pt Metric: 5.5, 6, 7, 8, 9, 10, 11, 12, 13, 14, 15mm • 1/4" Dr. Standard Sockets 6pt SAE: 5/32, 3/16, 7/32, 1/4, 9/32, 5/16, 11/32,
- 3/8, 7/16, 1/2, 9/16"
- 1/4" Dr. Deep Sockets 6pt SAE: 5/32, 3/16, 7/32, 1/4, 9/32, 5/16, 11/32, 3/8, 7/16, 1/2, 9/16"
- 1/4" Dr. Extension: 75mm, 150mm
- 1/4" Dr. 90-Tooth Ratchet
- 1/4" Dr. Universal Joint

48229004





3/8" Dr. Ratchet & Socket Set 32pc Metric

Our Milwaukee® Metric 32pc 3/8" Dr. Ratchet & Socket set is designed from the ground up, offering our users the Most Versatile Sockets that are Anti-Roll and Wrench-Readv

Includes:

- 3/8" Dr. Standard Sockets 6pt 6, 7, 8, 9, 10, 11, 12, 13, 14, 15, 16, 17, 18, 19mm
- 3/8" Dr. Deep Sockets 6pt 6, 7, 8, 9, 10, 11, 12, 13, 14, 15, 16, 17, 18, 19mm

- 3/8" Dr. 90-Tooth Ratchet • 3/8" Dr. Extensions - 75, 150mm
- 3/8" Dr. Universal Joint

48229508



SHOCKWAVE[™] 1/2" Dr. 29pc Metric Deep Impact Socket Set

The MILWAUKEE[®] 29pc SHOCKWAVE Impact Duty™ 1/2" Drive Deep Socket Set features the boldest, longest-lasting markings and extreme impact durability in high torque applications.

10pc Screwdriver Kit

- Includes: • Phillips - PH1 x 76, PH2 x 38, PH2 x 101, PH6 x 152mm DEMO & PH2 x 152mm
- Slotted 1/4" x 38mm, 1/4" x 101mm, 3/16" x 152mm, 5/16" x 152mm DEMO & 5/16" x 152mm





1/4" Dr. Ratchet & Socket Set 28pc Metric

Standard and deep sockets plus ratchet and accessories in a durable tray and carry case. Lifetime Guarantee.

Includes:



1/2" Dr. Socket Wrench Set 28pc Metric

- Includes: • 1/2" Dr. Standard Sockets 6pt - 10, 11, 12, 13, 14, 15, 16, 17, 18, 19, 20, 21,
- 22, 23, & 24mm
- 1/2" Dr. Deep Sockets 6pt 10, 11, 12, 13, 14, 15, 16, 17, 18, & 19mm
- 1/2" Dr. 90-Tooth Ratchet
- 1/2" Dr. Extensions 75, 125mm



SHOCKWAVE™ Impact Socket Sets

Part No. Description

FOUR FLAT™ Sides on socket deter rolling 90T design with 4 degrees of arc swing for tight work spaces · Slim profile head with flush direction lever

Portable carrying case

48229010





Includes:

^{\$}360

· Sizes: 8-32mm (1mm increments) 49667015



3/4" Dr. SAE - 8pc Set: 1, 1.1/16, 1.1/8, 1.1/4, 1.5/16, 1.3/8 49667018 1.7/16 & 1.1/2"

49667055 3/4" Dr. Metric - 8pc Set: 21, 22, 24, 27, 28, 32, 36, & 41mm





MILWAUKEE® PACKOUTTM

Auto PACKOUT[™] Stack

Includes: PACKOUT[™] Dolly PACKOUT[™] 2-Drawer Tool Box • PACKOUT[™] 3-Drawer Tool Box PACKOUT[™] Customisable Work Top PKOAUTOKIT1

999



PACKOUT[™] Tool Box Rolling

The foundation for a PACKOUT[™] storage solution that all other boxes connect to. With 225mm all-terrain wheels and industrial grade extension handle, this tool box can support loads of up to 113kg and easily travel across a variety of rough surfaces.

Features:

· Metal reinforced corners · Impact resistant polymer construction



PACKOUT[™] Large Tool Box

Users can also choose to utilise the PACKOUT™ Large Tool Box or PACKOUT™ Tool Box to securely stack and transport on top of the PACKOUT Rolling Tool Box.

- Features:
- Impact Resistant Polymer Construction
- Metal Top Handle
- Internal Organisation Tray

48228425



PACKOUT[™] Compact Organiser Features:

• Perfect for secure storage of small items • Items stay inside each bin when lid is closed · Includes 4 small and 1 large bin plus dividers

PACKOUT[™] Large Wall Plate Fully customise your workshop, garage or vehicle with the PACKOUT[™] Large Wall Plate. With an impact-resistant polymer construction and fifteen metal-reinforced mounting points, the mounting plate has a strong and secure connection to the mounting surface and can take knocks and hits with ease. 48228487



PACKOUT[™] 3 Drawer Tool Box

Provides easy access to your tools no matter where the tool box is located in the stack

Specifications: Weight Capacity 22.5kg total 48228443



PACKOUT[™] Organiser

Features: Part of the PACKOUT[™] System

- Connects to all Milwaukee[®] PACKOUT[™] modular storage
- IP65 rated seal helps prevent damage from water and job site debris

Specifications:

Milwa

Dimensions 480 x 390 x 110mm (LxWxH)

48228430



PACKOUT[™] Low-Profile Organiser Features:

- Slim Design for Organization of Small Items
- Connects to all Milwaukee[®] PACKOUT[™] modular storage
- Integrated Center Slot For Long Bits and Blades

PACKOUT[™] Racking Kit Our PACKOUT[™] Racking Kit includes two PACKOUT[™] racking shelves and two 508mm lengths of E-Track that allow you to attach and mount your racking system to a wide variety of surfaces: including your vans, trucks, trailers, garages, and shops.

48228480



PACKOUT[™] 2 Drawer Tool Box

Provides easy access to your tools not matter where the tool box is located in the stack. Specifications: Weight Capacity 22.5kg total

^{\$}370

48228442



PACKOUT[™] Crate

The PACKOUT $\ensuremath{^{\rm M}}$ Crate is part of the industry's most versatile and durable modular storage system. The tool crate is made from impact resistant polymers to withstand drops and harsh job site conditions.

Specifications: . Weight Capacity 22kg 270 x 390 x 240mm (LxWxH) Dimensions 48228440





PACKOUT[™] Tool Box XL

- Features: • New to the PACKOUT[™] range, with extra large storage inside for more
- Milwaukee Power Tools & Hand Tools

- IP65 rated protection

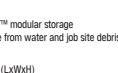




Mil







 Clear lid for easy identification of contents · Reinforced hinge & heavy duty latches IP65 Rated Weather Seal 48228435





Specifications: 501 x 248 x 64mm (LxWxH) Dimensions 48228431

^{\$}138

Tote trav included Specifications: 45kg **Tool Capacity** 48228429



Milwo





MILWAUKEE® PACKOUTTM



PACKOUT[™] XL Cooler

The PACKOUT™ Modular Storage System is the industry's most durable and versatile storage system. The PACKOUT™ XL cooler keeps ice for up to 5 days. The PACKOUT™ XL Cooler has been constructed with impact-resistant polymers for ultimate jobsite durability. This cooler is IP65 rated to withstand harsh environments and jobsite debris. This cooler comes with an integrated bottle opener, interior storage tray, and a food-grade cutting board/divider for maximum versatility on and off the jobsite. The MILWAUKEE® PACKOUT™ Modular Storage System allows you to customise a storage system that easily transports and organises your tools and accessories.



PACKOUT[™] Tote 254mm

Unique to the MILWAUKEE PACKOUT[™] Modular Storage System is the integration of soft storage totes designed to attach to the top of any PACKOUT[™] storage box or organiser. This allows users to not only attach a storage tote to the top of their $\tilde{\mathsf{PACKOUT}}^{\mathsf{TM}}$ system for transport, but also gives the flexibility to attach an organiser to the bottom of a tote for quick tasks that only require a few hand tools and small fasteners.

48228310



PACKOUT[™] Low-Profile Compact Organiser Features:

- · Perfect for secure storage of small items
- · Items stay inside each bin when lid is closed
- · Includes 4 small and 1 large bin plus dividers
- · Clear lid for easy identification of contents
- Reinforced hinge & heavy duty latches
- IP65 Rated Weather Seal





PACKOUT[™] Tool Box with Foam Insert

Supplied with customisable foam insert to protect your tools from damage during transportation. Impact resistant and stackable as part of the PACKOUT™ system. 48228450

PACKOUT[™] Hard Sided Cooler Our PACKOUT[™] Modular Storage System is the industry's most durable and versatile storage system. The PACKOUT™ Hard Sided Cooler holds ice for up to 30 hours, and we've constructed it with impact-resistant polymers for ultimate jobsite durability. 48228460



PACKOUT™ Tote 381mm

Unique to the MILWAUKEE® PACKOUT™ Modular Storage System is the integration of soft storage totes designed to attach to the top of any PACKOUT[™] storage box or organiser. This allows users to not only attach a storage tote to the top of their PACKOUT[™] system for transport, but also gives the flexibility to attach an organiser to the bottom of a tote for quick tasks that only require a few hand tools and small fasteners.

48228315



PACKOUT[™] Deep Organiser

Our PACKOUT™ Deep Organiser provides a heavy duty storage and transport solution for those users with large fittings and accessories. The transparent lid of the Deep Organiser allows users to easily identify the right accessories for the job, while its no-travel seals prevent contents from moving around inside. With an IP65 rated seal, tools, accessories and fittings will be protected from weather and jobsite debris, while each Deep Organiser comes with quick-adjust dividers that allow the user to customise their unit exactly as needed. Part of the PACKOUT™ platform, the Deep Organiser attaches securely to any other PACKOUT™ product for ultimate transport and organisation on the jobsite. 48228432





PACKOUT[™] Rolling Tool Chest

Designed for bulkier tools and jobsite materials, our PACKOUT™ Rolling Tool Chest combines the benefits of a greater internal capacity and a Dual Stack Top to allow you to carry more around the jobsite. Constructed with impact-resistant polymers and water and debris protection, as well as an industrial-grade extension handle and 9" all terrain wheels, the Rolling Tool Chest can be rolled

PACKOUT[™] Backpack Our PACKOUT[™] Modular Storage System is the industry's most durable and versatile storage system. The PACKOUT™ Backpack has an impact-resistant molded base that you can connect with other PACKOUT system components via integrated locking cleats.

48228301



PACKOUT[™] Tote 508mm

Unique to the MILWAUKEE PACKOUT[™] Modular Storage System is the integration of soft storage totes designed to attach to the top of any PACKOUT[™] storage box or organiser. This allows users to not only attach a storage tote to the top of their PACKOUT™ system for transport, but also gives the flexibility to attach an organiser to the bottom of a tote for quick tasks that only require a few hand tools and small fasteners. 48228320



PACKOUT[™] Tool Box

Great for storing your favourite power tool and the associated accessories. Includes an internal organizer trays for small parts and hand tools.

Features:

- 34kg weight capacity
- IP65 Rated seal
- Connects with all PACKOUT[™] components

48228424





PACKOUT[™] Mounting Plate

The MILWAUKEE[®] PACKOUT™ Mounting Plate is constructed with impact resistant polymers, giving you up to a 45kg weight capacity when mounted to the floor and 22kg when mounted to walls.





anywhere in any weather.

48228428



- Wall & Floor Mounting
- · 45kg Weight Capacity Floor Mounted
- 22kg Weight Capacity Wall Mounted
- Metal Reinforced Mounting Holes
- Metal Reinforced Tie-Down Points

48228485





M18 FUEL[™] Air Compressor

Features:

- Targeted to carpenters/ remodellers, the compressor provides portability, power and quiet operation for pneumatic nailers and staplers
- Lightweight (14kg)
- Quiet (68dBA)

M18FAC-0 (Tool Only)



M18 FUEL

M18[™] Jobsite Fan

Features:

- Powerful Airflow System: Circulates Air Over 12m
- Adjustable Head: 120° Adjustable Head, and 9 Stopping Positions,
- provide Best Control of Airflow Direction
- AC Adaptor Included for Extended Run-Time
- Compatible with all M18[™] REDLITHIUM[™]-ION Batteries M18AF-0

(Tool Only)







M18 M18[™] REDLITHIUM[™]-ION HIGH OUTPUT[™]

8.0Ah Dual Bay Starter Pack

Includes: • 2pc M18™ REDLITHIUM™-ION HIGH OUTPUT™ 8.0Ah Battery • M18™ Dual Bay Simultaneous Rapid Charger

M18H0SPD802B



M12[™] REDLITHIUM[™]-ION HIGH OUTPUT[™] 2.5Ah Starter Pack

Delivers 25% more power and runs 25% cooler than the M12 REDLITHIUM[™]-ION 2.0Ah Compact Battery. This increased performance of the lithium-ion battery gives you the same power and runtime of an M12[™] REDLITHIUM[™]-ION battery in a lighter and more compact package. M12H0SP201B

M18[™] Cordless Right Angle Impact Wrench

Offers users maximum access, and ultimate speed & control over their hard to reach fastening applications. Its 36mm head profile fits where pistol-grip impact tools cannot, and its extended paddle switch allows tradesmen to operate their tool from multiple grip points.

M18BRAIW-0 (Tool Only)



M18

M18[™] Pivoting Area Light

The most versatile flood light for any task. The M18[™] Pivoting Area Light is designed to work in any workspace, jobsite, and on any surface. It has two powerful magnets allowing users to mount this light to almost any metal surface. It also has a 51mm (2") spring loaded clamp giving the user the ability to fix this light to piping, dimensional lumber, jobsite equipment, and cabinetry & doors. M18PAL-0

(Tool Only)



M18™ REDLITHIUM™-ION 5.0Ah Resistant Battery

The M18™ REDLITHIUM™-ION 5.0Ah Resistant Battery is built with a resistant housing, providing increased protection against exposure to common oils, greases, and solvents found in transportation maintenance and manufacturing environments. M18CB5

(Battery Only)

^{\$}270



M12[™] REDLITHIUM[™]-ION 4.0Ah Batterv

Delivers maximum runtime, maximum power and more recharges than standard lithium-ion batteries. The M12™ REDLITHIUM™-ION 4.0Ah Battery features superior pack construction, electronics and performance to deliver more work per charge and more work over pack life than any battery on the market. M12B4

M18[™] LED Inspection Light

The high setting provides 300 Lumens and 140 Lux for maximum coverage and light output, while the Low setting provides 150 lumens and 70 Lux for interior work where a brighter light may not be necessary.



M18[™] REDLITHIUM[™]-ION 5.0Ah Dual Bay Starter Pack Includes:

• 2x M18[™] REDLITHIUM[™]-ION 5.0Ah Battery

M18[™] Dual Bay Simultaneous Rapid Charger

M18SPD502B



M12[™] & M18[™] Super Charger

The charger accepts all M12[™] & M18[™] batteries, providing an upgrade for both M12[™] & M18[™] systems. The M18[™] REDLITHIUM[™]-ION HIGH OUTPUT 12.0Ah battery fully charges in only 1 hour.

M12-18SC (Charger Only)



M12[™] REDLITHIUM[™]-ION HIGH OUTPUT[™] 5.0Ah Battery

The M12[™] REDLITHIUM[™]-ION HIGH OUTPUT[™] 5.0Ah Battery delivers 25% more power and runs 25% cooler than the M12™ REDLITHIUM™-ION 4.0Ah Battery. The increase in power elevates the performance of the entire M12[™] system and drives the next breakthrough in M12 FUEL™. M12HB5 (Battery Only)





Milwaw

M12





(Battery Only)

^{\$168}













LIMITED



M12 FUEL[™] 3pc Power Pack 3Q

- Includes:
- M12 FUEL[™] 3/8" Impact Ratchet (Tool Only) M12 FUEL[™] 3/8" Stubby Impact Wrench with Friction Ring (Tool Only)
- M12[™] Compact Inflator (Tool Only)
- M12[™] 4.0Ah REDLITHIUM[™]-ION Battery Pack
- M12[™] 3.0Ah REDLITHIUM[™]-ION Compact Battery M12[™] Lithium-Ion Battery Charger
- M12FPP3Q-432B



M12 FUEL

M12[™] Cordless 3/8" Impact Ratchet

The M12[™] Cordless 3/8" Impact Ratchet is the ideal tool for auto mechanics, maintenance and repair professionals looking for maximum performance and productivity in a subcompact cordless tool. M12IR-0

(Tool Only)





M12

M12 FUEL[™] 3/8" High Speed Ratchet

This is the fastest compact ratchet on the market that delivers 47Nm of torque at 450rpm.

Features:

- The fastest speed while installing and removing fasteners
- · Compact head design gives greater access to tight spaces Can be used manually without engaging the tool's motor
- M12FHIR38-0
- (Tool Only)



M12 FUEL

M12 FUEL[™] 3/8" Digital Torque Wrench with ONE-KEY[™]

The M12 FUEL[™] 3/8" Digital Torque Wrench w/ ONE-KEY[™] is the industry's first torque wrench with a motor, delivering increased productivity, precise torque accuracy, and user-demanded reporting functionality. The 3/8" Digital

M12 FUEL[™] 1/2" Stubby Impact Wrench Socket Kit with Friction Ring Includes:

- M12 FUEL™ 1/2" Stubby Impact Wrench with Friction Ring (Tool Only)
- 2x M12™ REDLITHIUM™-ION 2.0Ah Compact Battery
- M12[™] Lithium-ion Battery Charger SHOCKWAVE™ 1/2" Drive 12pc Metric Standard
- 6 Point Impact Socket Set

M12FIWF12202BS



M12 FUEL[™] 1/2" Right Angle Impact Wrench

Provides maximum access with the ultimate control

- Features
- Compact for greater access in tight spaces • Up to 300Nm of Nut-busting torque
- · Auto shut-off mode

M12FRAIWF12-0

(Tool Only)







M12 FUEL™ Insider Extended Reach Pass-Through **Ratchet w/ Insert Accessories**

- 13pc Metric INSIDER™ Box Ratchet Sockets: 8, 9, 10, 11, 12, 13, 14, 15, 16, 17, 18, 19 & 21mm
- 3 INSIDER™ Box Ratchet Adapters: 1/4" Hex, 1/4" Anvil, 3/8" Anvil M12FPTR0

(Tool Only)



M12 FUEL

M12 FUEL[™] 3/8" Stubby Impact Wrench with Friction Ring

Our M12 FUEL[™] 3/8" Stubby Impact Wrench with Friction Ring is the industry's most compact cordless impact wrench. At only 122mm in length, it allows you to work in tighter spaces delivering the power to complete many of the most

M12 FUEL[™] 1/4" Hex Impact Driver The M12 FUEL[™] 1/4" Hex Impact Driver has Fast Driving Speed, is More

Compact, and provides Maximum Workspace Visibility. The POWERSTATE™ Brushless motor delivers the fast driving speeds in the subcompact class for maximum productivity. Being only 127 mm in length, allows for greater access in tight spaces and overall portability.



M12 FUEL[™] Low Speed Tyre Buffer Features:

- · Power to Complete Commercial Flat Repair
- 2-Modes for Consistent Flat Repair
- Up to 30 Repairs per charge (on a M12b4) M12FTB-0

(Tool Only)



M12 FUEL[™] 1/4" High Speed Extended **Reach Ratchet**

- Features:
- Delivers 450rpm under load
- Extended reach and small head size paired with compact yoke housing allows for easier access in tight spaces
- M12FHIR14LR0 (Tool Only)



M12[™] Compact Inflator

Easy inflation with the portability to take anywhere. The inflator will stop automatically once the entered tyre pressure is reached.

Features:

• Max Pressure: 120psi

Torque Wrench delivers simplified installation, replacing the hand tool or two-tool installation process with the POWERSTATE™ Brushless Motor and torque wrench in the one tool.

M120NEFTR38-0C

(Tool Only)







demanding tasks and increasing your productivity. The compact impact delivers high torque with our POWERSTATE[™] brushless motor.

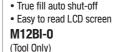
Features:

- · Compact for greater access in tight spaces
- Up to 339Nm of Nut-busting torque
- 4 Mode drive control

M12FIW38-0 (Tool Only)































M12 FUEL[™] Bandfile 10mm The M12 FUEL[™] Bandfile 10mm is a cordless bandfile that delivers pneumatic performance, size, and features for professional automotive, industrial, and metalworking users. The MILWAUKEE® Bandfile delivers fast spot weld removal by leveraging the POWERSTATE™ Brushless Motor Technology.

Features:

 2-Speed variation · Variable speed trigger allows for feathering of trigger

· 360° tool-free arm rotation allows users to pivot the sand belt



M12[™] LED Stick Light Stainless Steel Hook

Features:

• Run-time, power and longer battery life

Adjustable metal hook

· Compact size provides ability to fit into tight areas • High output 3-LED design provides bright, even coverage

M12SL-0

(Tool Only)







M12

REDLITHIUM[™] USB Rechargeable Slide Focus Flashlight Kit

Features:

• Slide focusing for quick and easy customisation of beam size and intensity • Four modes, up to 2,000 lumens of TRUEVIEW™ High Definition Output • Up to 24 hours of runtime

L4FL2000301



12:1 Infrared Temp-Gun

The MILWAUKEE® Infrared Temp-Gun delivers the clearest screen and faster scanning. With stunning readability indoor & outdoor, this infrared temp-gun provides easier readings for professional, residential, commercial and industrial users in any environment.

M12 FUEL[™] Straight Die Grinder The M12 FUEL[™] Straight Die Grinder is the first cordless straight die grinder that delivers the performance and size professional service mechanics demand. The die grinder delivers maximum power for heavy duty applications and features POWERSTATE™ Brushless Motor technology.



M12[™] Mounting Fan

The M12[™] Mounting Fan delivers up to 23 km/h air speed anywhere on the jobsite, providing a maximum air volume of 680m3/h. The 152mm blade propels air at a fast rate, allowing for quick efficient cooling, drying and ventilation. Features:

• Up to 16 hours runtime when used with M12[™] 6.0AH REDLITHIUM[™]-ION Battery • Full 360° head rotation for use on all angles

· Compact 152.4 mm (6") blade diameter allows for use in tight spaces M12AF-0

(Tool Only)

80



M12

REDLITHIUM[™] USB Rechargeable Stick Light 3.0Ah Kit

The Stick Light features dual lighting panels and a flashlight which provides both area and spotlight capabilities. The REDLITHIUM™ USB Rechargeable Stick Light has 550 lumens of TRUEVIEW™ High Definition output, giving you the ability to search, trace or inspect from further away.



M12[™]/ M18[™] Wireless Jobsite Speaker

The MILWAUKEE® M12™/M18™ Wireless Jobsite Speaker delivers the loudest and clearest sound on or off the job site. The premium six-speaker design provides unmatched clarity of sound with booming bass, clear mids, and sharp highs. M12-18JSSP-0

(Tool Only

M12[™] Spot Polisher & Detail Sander

A 2-in-1 tool - sanding and polishing thanks to the dual speed mode controls and variable speed trigger.



M12[™] LED Undercarriage Light

The M12[™] LED Undercarriage Light is the first of its kind, revolutionising the way automotive mechanics execute undercarriage work. This innovative light delivers unmatched maneuverability and hands-free lighting.

Features:

- Strong magnetic base and twin swivel points get light exactly where it's needed 305mm magnetic storage tray to hold nuts and bolts
- Lumens: 1,200 (High), 800 (Medium), 600 (Low)
- Run time hours: 5 (High), 8 (Medium), 15 (Low)

M12UCL0 (Tool Only)



REDLITHIUM[™] USB Rechargeable Neck Light Kit Features:

- Two modes, up to 400 lumens of TRUEVIEW[™] High Definition Output
- Up to 8 hours runtime when used with REDLITHIUM™ USB 3.0Ah Battery Pack
- · 130° of vertical rotation for complete light head adjustability L4NL400301





M12[™] M-Spector FLEX[™] Inspection Camera Cable Kit

The M12[™] M-SPECTOR FLEX[™] Inspection Camera Cable Kit is the only contractor inspection camera that gives users the ability to see more, easier, faster. The kit's 274cm cable gives users extended reach in pipes and air ducts without the hassle of buying and connecting additional bulky, inflexible extensions M12ICAV3-90C













(Tool Only) \$900 Milwa **M12**





M18 FUEL[™] 4pc Power Pack 4B3 Includes:

- M18 FUEL[™] 13mm Hammer Drill/Driver (Tool Only)
- M18 FUEL[™] 1/2" Compact Impact Wrench with Friction Ring (Tool Only)
- M18 FUEL™ 125mm 5" Angle Grinder with Deadman Paddle Switch (Tool Only)
- M18 FUEL[™] ONE-KEY[™] 3/4" High Torque Impact Wrench
- with Friction Ring (Tool Only)
- 2x M18™ 5.0Ah REDLITHIUM™-ION Battery M12[™] & M18[™] Rapid Charger

M18FPP4B3502B



M18 FUEL™ 1" D-Handle Extended Anvil High Torque Impact Wrench with ONE-KEY™

The world's most powerful cordless impact wrench with 2,711Nm of nut-busting torque. Ideal for heavy industry - transport, Rail, Forestry, etc.

Features: 4-Mode Drive Control

 Tri-I FDs M180NEFHIWF1D-0





M18 FUEL[™] ONE-KEY[™] 1/2" Impact Wrench with Friction Ring

The M18 FUEL™ 1/2" Compact Impact Wrench is the most powerful tool in its class, delivering up to 300Nm of torque in a compact design. The POWERSTATE™ Brushless Motor not only provides unmatched power, but also greater efficiency, delivering up to 25% more run-time than the leading competitors.

M180NEIWF12-0



M18 FUEL[™] 1/2" High Torque Impact Wrench with Friction Ring

The industry's most compact cordless High Torque Impact wrench at 213mm in length, this tool allows for more access in tight spaces. 4-Mode DRIVE CONTROL with Bolt Removal mode gives users the most control over their fasteners. M18FHIWF12-0 (Tool Only)

M18 FUEL[™] 3pc Power Pack 3N2

Includes:

- M18 FUEL[™] 1/2" Mid-Torque Impact Wrench with Friction Ring (Tool Only)
- M12 FUEL™ 3/8" Stubby Impact Wrench with Friction Ring (Tool Only) M12 FUEL[™] 3/8" Impact Ratchet (Tool Only)
- PACKOUT™ Tool Box
- M18[™] REDLITHIUM[™]-ION 5.0Ah Battery • 2x M12™ REDLITHIUM™-ION 2.0Ah Compact Battery
- M12[™] & M18[™] Rapid Charger

M18FPP3N2-523P



M18 FUEL[™] ONE-KEY[™] 1" High Torque Impact Wrench with Friction Ring

The M18 FUEL™ 1" High Torque Impact Wrench w/ ONE-KEY™ is the world's first cordless 1" High Torque Impact Wrench. The POWERSTATE™ Brushless Motor delivers up to 2,440Nm of nut-busting torque and 2,033Nm of fastening torque, making this the most powerful cordless impact wrench and enabling you to complete the most demanding applications.

Features:

• Eliminates compressors and generators . Up to 3.1kg lighter weight allowing for less user fatigue M180NEFHIWF1-0



M18 FUEL[™] 1/2" Compact Impact Wrench with Friction Ring

The M18 FUEL™ 1/2" Compact Impact Wrench with Friction Ring delivers maximum access in tight spaces, up to 339 Nm of nut-busting torque, and maximum workspace visibility. This battery-powered impact wrench measures only 124.5 mm in length, with a POWERSTATE™ Brushless Motor to provide the power to remove stubborn fasteners, even in confined spaces.

M18FIW2F12-0



M18[™] Inflator

- Features: • Fast cordless inflating - Top off 33" truck tyres in
- under 1 min & up to 30 tyres on a M18 5.0Ah battery
- Rated for 150psi Max

M18[™] Cordless 2-Speed Grease Gun Kit

- Includes:
- M18[™] Cordless 2-Speed Grease Gun
- M18[™] 2.0Ah REDLITHIUM[™]-ION Compact Battery • M12[™] & M18[™] Rapid Charger

M18GG-201B

^{\$}865



M18 FUEL[™] ONE-KEY[™] 3/4" High Torque Impact Wrench with Friction Ring

With 2,034Nm of nut-busting torque and 1,627Nm of fastening torque, this 3/4" Dr. Impact Wrench gives the user maximum power and repeatability.

Features:

- ONE-KEY[™] for tool tracking and management
- 4 mode customisable drive control
- · LED light to illuminate the work area
- M180NEFHIWF34-0 (Tool Only)



M18 FUEL[™] 1/2" Mid-Torque Impact Wrench with Friction Ring

Compact, lightweight, yet powerful delivering up to 881Nm of nut-busting torque, and maximum power to weight ratio. Weighing only 1.58kg makes it extremely versatile, capable of performing a wide variety of applications. Gains access into tight areas without compromising power.

M18FMTIW2F12-0 (Tool Only)



M18 FUEL[™] 150mm 6" Random Orbital Polisher The M18[™] FUEL[™] Random Orbital Polisher delivers corded performance while providing you with the freedom to work anywhere. Features:

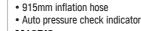
POWERSTATE™ Brushless Motor delivers 2,400-4,500rpm with an 8-position

M18 FUEL

(Tool Only)







M18BI0 (Tool Only)

speed dial and maintains speed under load

 Frees you from cord management, maintenance, and the fear of surface damage with best-in-class clearance of more than 50mm

Marrielli z

M18FR0P1500 (Tool Only)

\$480

M<u>18</u> FUEL







Milwan





THE BRANDS, RANGE & SERVICE TO KEEP YOUR WORKSHOP MOVING.



Air Conditioning



Cooling



Braking



Automotive Electrical







Tools and Equipment



Clutch and Driveline



Steering and Suspension

AUCKLAND & NORTHLAND

North Shore	09 444 1313	Pukekohe	09 238 5400
Henderson	09 838 8725	Waipapa	09 283 5947
New Lynn	09 827 3047	Whangarei	09 438 7319
Otahuhu	09 276 3852	Penrose	
East Tamaki	09 274 6510	Auto Electrical	09 573 0680
Manukau	09 263 6363	General Mechanical Trans & 4x4	09 622 3424 0800 333 125

WAIKATO TO WELLINGTON

Hamilton	07 847 0456	Palmerston North	06 355 3223
Tauranga	07 578 8175	Napier	06 834 0640
New Plymouth	06 759 4975	Lower Hutt	04 384 7074



SOUTH ISLAND

Sydenham	03 365 5724	Dunedin	03 456 2318
Hornby	03 348 6526	Invercargill	03 218 9093
SULCO			

Sulco.co.nz 080

0800 800 488

From a proud heritage of automotive electrical and air conditioning Know How, we have diversified our range, knowledge, and solutions as we look to the future.

We see a growing demand for mechanical products in the automotive industry. From transmissions to braking systems to servicing parts, mechanical components are critical to a vehicle's performance and safety.

We have expanded into these new ranges to offer a complete solution and provide the widest product range for all your automotive parts needs.

Visit napa.co.nz for your nearest branch.





• www.napa.co.nz • 0800 800 073

Offer only valid for NAPA Auto Parts and Sulco account holders. Price may be subject to freight where applicable. All products were available in stock at time of printing. Slight delays may occur if your branch is out of stock. Pictures are for illustration purposes only. GPC Asia Pacific reserves the right to correct pricing where printing errors have occurred. ALL PRICES EXCLUDE GST. PRICES VALID 01/01/24 UNTIL 31/03/24.